

Protection & Suspension Systems – Portfolio IPL 2020/1 TP Valid from June 01, 2020

2





*Quality Products – Made in Germany* 



# **Tradition & Innovation**

### **COMPANY HISTORY**

The manufacturing and trading company HÄNEL was founded in 1921. The young company devoted itself to creating solutions for employee protection in high-risk working environments. Even then, the family-held company strived to create a model of today's corporate philosophy: the customer is the focal point and the customer's satisfaction is top priority.

The large-scale production of radiation and welding protection products came to the international market in the 1930s and HÄNEL became an international leader with its MAVIG products. In 1983, MAVIG created the foundation of the company's future with its new factory facility in Munich's Moosfeld commercial park. The modern production and administration facilities were extended to over 5,000 m<sup>2</sup>, offering adequate space for further development and innovation.

The complete identification of company and product finally came about in 1999 by changing the name of the company from Hänel GmbH to MAVIG GmbH.



### **THE FUTURE**

For over 90 years, MAVIG has been successful worldwide as an independent innovator and manufacturer. MAVIG medical products stand for quality and dependability and meet the highest of international standards – Innovative solutions for medical technology, manufactured with state-of-the-art equipment and processes at the company's Munich manufacturing site in Germany.

It is both our assurance and incentive that we devote our energy and expertise to further develop and market high-quality, customer-orientated solutions.

### QUALITY MANAGEMENT AND CERTIFICATION – 100% QUALITY IN THE FIELD OF WORKPLACE SAFETY

MAVIG is compliant and certified in accordance with the applicable European Standards:

- ISO 13485 (Quality management system for medical devices)
- EU) 2017/745 (MDR Medical Device Regulation)
- EU) 2016/425 (PPE regulation)
- ISO 14971 (Risk management system)
- IEC 60601 (Technical standards for the safety and essential performance of medical electrical equipment)
- 2006/42/EC (Machinery Directive)

MAVIG® and Portegra® are registered trademarks of MAVIG GmbH.

# **General Notes**

### PRICES

Prices are subject to change without notice and do not include value added tax. Services relating to preparation for installation, assembly, instruction or other services are not included in the offer.

### **ORDERS AND INQUIRIES**

Please send an e-mail to: Alternatively to: Or send us a fax:

Our team will be happy to advise you personally:

Using the following phone number:

Please send orders by post to our address:

vgd@mavig.com (for orders and inquiries in Germany) info@mavig.com +49 (0) 89 / 420 96 - 200

Monday – Thursday 8.00 a.m. to 5.00 p.m. (CET) Friday 8.00 a.m. to 1.00 p.m. (CET) +49 (0) 89 / 420 96 - 0

### **MAVIG GmbH**

Stahlgruberring 5 81829 Munich Germany



Please let us know if you intend to send multiple orders by fax or post. This will prevent double deliveries. You will receive an order confirmation from us for each order. Please check these again carefully to avoid wrong deliveries or missing quantities.

### **DELIVERY SERVICE**

For shipments in Germany a flat rate of EUR 9.00 for parcels and EUR 32.00 for packages by curier services will be charged. Please understand that it is not logistically possible for us to collect and consolidate individual orders. The dispatch of goods is uninsured. On request, transport insurance can be issued for a cost. If an order is urgent, please let us know by telephone to ensure the fastest possible processing. Your order will then be shipped by express service. However, additional shipping costs will be charged.

### PAYMENT

Our invoices are due in full upon delivery of the goods and are payable within 30 days net of the invoice date or with a 1% early payment discount if paid within 10 days. A discount of 2% will apply to payment processing by direct debit. We reserve the right to deviate from individual contractual provisions.

### RETURN

A credit note or an exchange is only permitted with return of the goods in a perfect, unused condition, as well as in the original packaging within 14 days following delivery. Goods manufactured to order and/or goods that we have declared are excluded from the right to exchange cannot be credited or exchanged. The return of goods will only be accepted in exceptional cases after prior approval by us and with a completed return form and proof of decontamination. Please contact us by telephone or in writing before returning any goods. Please also take into account the separate notes under "Return of goods". If goods, for which we are not responsible for are returned, a processing fee of 20% of the net value of the goods, with a minimum of EUR 10.00 per item, will be charged to cover the internal expenses incurred.

### **RETURN OF GOODS**

We kindly ask you to notify MAVIG in advance **by telephone or in writing** before returning any goods. You will then receive the **documents for your service request**, containing the barcode, return package sticker and a form for the decontamination verification. If goods are sent without proof of decontamination, MAVIG is legally obliged to refuse **acceptance of the consignment** or to return the goods to you at your expense. The flat rate for this is EUR 45.00.

### INFORMATION FOR OUR CUSTOMERS FROM THE HOSPITAL & BRANCH SECTOR

Please note that the prices in this list are recommended gross prices with no obligation on the part of MAVIG as the manufacturer. Order processing takes place exclusively via industry or dealers.

Our general terms and conditions apply. We reserve the right to make technical changes to our products or the content of the catalogue.



# **Table of Contents**

	Company Profile – Tradition & Innovation General Information (Excerpt from Terms and Conditions) Table of Contents	3 4 5
PT2	Portegra2 <sup>®</sup> System	6-18
_	Portegra2 System Overview	6-8
_	Ceiling Tracks Ceiling Track Columns with Carriage	9 9-10
тѕ	Stationary Columns	10
_	TriPin Stationary Columns	11
от	Wall and Ceiling Mounting Radiation Protective Shields with Portegra2 Suspension Arm	11 12-14
	Reusable Radiation Protective Shield Covers	15
GD	Monitor Suspension (Portegra2)	16
LE	Sets for Portegra2i with Monitor Suspension Overview of LED Lamps	17 18-19
	Lamps with Portegra2 Suspension Arm	20-21
GD	Instrument / Device Tray	22
_	Portegra2 Suspension Arms (Extension / Spring Arms)	23
HZ	Hybrid Central Axis System	24-27
GD	Monitor Suspension Systems	28-38
_	Overview of Monitor Suspension Systems	30-31
GD	Models GD60 and GD60dual Model GD50 Family	32-35 36-37
_	Models GD42 and GD40	38
MD	Mobile Device Supports	38-39
	Mobile Device Supports Model MD71 (Monitor Trolley)	<b>38-39</b> 38
MD MD	Model MD71 (Monitor Trolley) Model MD-69 (Mobile Accessory Trolley)	38 39
	Model MD71 (Monitor Trolley)	38
	Model MD71 (Monitor Trolley) Model MD-69 (Mobile Accessory Trolley)	38 39
MD	Model MD71 (Monitor Trolley) Model MD-69 (Mobile Accessory Trolley) Model MDH130 (Mobile Detector Holder) <b>Lower Body Protection Systems</b> Model UT70	38 39 39 <b>40-49</b> 42-43
MD	Model MD71 (Monitor Trolley) Model MD-69 (Mobile Accessory Trolley) Model MDH130 (Mobile Detector Holder) <b>Lower Body Protection Systems</b> Model UT70 Models UT603x / UT6001-66	38 39 39 <b>40-49</b> 42-43 44
MD	Model MD71 (Monitor Trolley) Model MD-69 (Mobile Accessory Trolley) Model MDH130 (Mobile Detector Holder) <b>Lower Body Protection Systems</b> Model UT70	38 39 39 <b>40-49</b> 42-43
MD UT	Model MD71 (Monitor Trolley) Model MD-69 (Mobile Accessory Trolley) Model MDH130 (Mobile Detector Holder) Lower Body Protection Systems Model UT70 Models UT603x / UT6001-66 Model UT69 Model UT69 Model UT6001 Models UT30 / UT58-99	38 39 39 <b>40-49</b> 42-43 44 45
MD UT	Model MD71 (Monitor Trolley) Model MD-69 (Mobile Accessory Trolley) Model MDH130 (Mobile Detector Holder) <b>Lower Body Protection Systems</b> Model UT70 Models UT603x / UT6001-66 Model UT69 Model UT601 Models UT30 / UT58-99 Model UT5001-SI	38 39 39 <b>40-49</b> 42-43 44 45 46 47 48
MD UT	Model MD71 (Monitor Trolley) Model MD-69 (Mobile Accessory Trolley) Model MDH130 (Mobile Detector Holder) Lower Body Protection Systems Model UT70 Models UT603x / UT6001-66 Model UT69 Model UT69 Model UT6001 Models UT30 / UT58-99	38 39 39 <b>40-49</b> 42-43 44 45 46 47
MD UT	Model MD71 (Monitor Trolley) Model MD-69 (Mobile Accessory Trolley) Model MDH130 (Mobile Detector Holder) <b>Lower Body Protection Systems</b> Model UT70 Models UT603x / UT6001-66 Model UT69 Model UT601 Models UT30 / UT58-99 Model UT5001-SI	38 39 39 <b>40-49</b> 42-43 44 45 46 47 48
MD UT UT	Model MD71 (Monitor Trolley) Model MD-69 (Mobile Accessory Trolley) Model MDH130 (Mobile Detector Holder) Lower Body Protection Systems Model UT70 Models UT603x / UT6001-66 Model UT69 Model UT6001 Models UT30 / UT58-99 Model UT5001-SI Models UT6010 and UT6020 Mobile Protective Shields Models WD261 / WD261-S	38 39 39 40-49 42-43 44 45 46 47 48 49 50-55 50
MD UT UT	Model MD71 (Monitor Trolley) Model MD-69 (Mobile Accessory Trolley) Model MDH130 (Mobile Detector Holder) Lower Body Protection Systems Model UT70 Models UT603x / UT6001-66 Model UT60x / UT6001-66 Model UT6001 Models UT6001 Models UT30 / UT58-99 Model UT5001-SI Models UT6010 and UT6020 Mobile Protective Shields Models WD261 / WD261-S Models WD257 and WD302 / WD304	38 39 39 40-49 42-43 44 45 46 47 48 49 50-55 50 51
MD UT UT WD	Model MD71 (Monitor Trolley) Model MD-69 (Mobile Accessory Trolley) Model MDH130 (Mobile Detector Holder) Lower Body Protection Systems Model UT70 Models UT603x / UT6001-66 Model UT69 Model UT6001 Models UT30 / UT58-99 Model UT5001-SI Models UT6010 and UT6020 Mobile Protective Shields Models WD261 / WD261-S	38 39 39 40-49 42-43 44 45 46 47 48 49 50-55 50
MD UT UT WD	Model MD71 (Monitor Trolley) Model MD-69 (Mobile Accessory Trolley) Model MDH130 (Mobile Detector Holder) <b>Lower Body Protection Systems</b> Model UT70 Models UT603x / UT6001-66 Model UT69 Model UT6001 Models UT30 / UT58-99 Model UT5001-SI Models UT6010 and UT6020 <b>Mobile Protective Shields</b> Models WD261 / WD261-S Models WD257 and WD302 / WD304 Models WD204 and WD504	38 39 39 40-49 42-43 44 45 46 47 48 49 50-55 50 51 52-53
MD UT UT WD	Model MD71 (Monitor Trolley) Model MD-69 (Mobile Accessory Trolley) Model MDH130 (Mobile Detector Holder) <b>Lower Body Protection Systems</b> Model UT70 Models UT603x / UT6001-66 Model UT69 Model UT601 Models UT30 / UT58-99 Model UT5001-SI Models UT6010 and UT6020 <b>Mobile Protective Shields</b> Models WD261 / WD261-S Models WD257 and WD302 / WD304 Models WD204 and WD504 Models WD300 and WD306	38 39 39 40-49 42-43 44 45 46 47 48 49 50-55 50 51 52-53 54
MD UT UT WD	Model MD71 (Monitor Trolley) Model MD-69 (Mobile Accessory Trolley) Model MDH130 (Mobile Detector Holder) <b>Lower Body Protection Systems</b> Model UT70 Models UT603x / UT6001-66 Model UT69 Model UT6001 Models UT30 / UT58-99 Model UT5001-SI Models UT6010 and UT6020 <b>Mobile Protective Shields</b> Models WD261 / WD261-S Models WD257 and WD302 / WD304 Models WD204 and WD504 Models WD200 and WD306 Models WD260 and WD258	38 39 39 40-49 42-43 44 45 46 47 48 49 50-55 50 51 52-53 54 55
MD UT UT WD WD	Model MD71 (Monitor Trolley) Model MD-69 (Mobile Accessory Trolley) Model MDH130 (Mobile Detector Holder) <b>Lower Body Protection Systems</b> Model UT70 Models UT603x / UT6001-66 Model UT69 Model UT69 Model UT6001 Models UT30 / UT58-99 Model UT5001-SI Models UT6010 and UT6020 <b>Mobile Protective Shields</b> Models WD261 / WD261-S Models WD261 / WD261-S Models WD257 and WD302 / WD304 Models WD204 and WD504 Models WD200 and WD306 Models WD260 and WD258 <b>Radiation Protective Glass / Windows</b>	38 39 39 40-49 42-43 44 45 46 47 48 49 50-55 51 52-53 54 55 54 55 56-57

TS OT GD LE HZ UT WD VH

5

PORTEGRA2

# **Portegra2<sup>®</sup> – A Modular System for Numerous Applications**

MANG

0

•

Components can be assembled in the manner of a modular system and can be tailored to your individual requirements. Of course, we are always happy to assist you with advice, should you have any questions regarding the various possible combinations.

# PORTEGRA



Portegra2 Suspension Arm is a combination of extension and spring arm Page 23

### Lamps Including Suspension Arm

Pages 18-21









Camera, optional

MANC



# Track Mounted or





Ceiling Tracks and Accessories and Cable Spooler (optional)

Page 9

# **Ceiling Mounted**





**Optional Mounting Elements** 



Pages 10-11

Ceiling Track Columns

TS2031, -32

 $\ensuremath{\textbf{MAVIG}}$  Portegra2 columns are equipped with either one or two electrical pins for a direct connection to a lamp. An electrical pin is represented in this catalogue with a white flash of lightning with an orange background.

Page 9

Pages 12-13

Radiation Protective Shields Including Suspension Arm







OT50011



TS1501, -02, -03



Monitor and Device Holders

GD4020

GD45E





(Individual products/ solutions on request.)





# A Global Standard for Secure Equipment Support and X-ray Protection Systems – Portegra2<sup>®</sup>





For many years, MAVIG has been the first choice for medical practices and hospitals for ceiling support and radiation protection systems.

The stable Portegra2 systems from MAVIG don't just have impressive quality – they are also optimally designed for everyday use in clinics or radiological practices.

Maximum safety and maximum flexibility are their distinguishing features.

### PATENTED by MAVIG

Ceiling anchor

(

- Brake mechanism for track-guided systems
- MAVIG Portegra2 spring arm
- Internal safety spring
- Predetermined breaking point with safety steel cable
- Secondary pin lock for rollback safety

### OTHER SAFETY FEATURES

- Maximum load capacity of up to 18 kg (39.7 lbs) for each suspension arm (dependent on length)
- The steel extension / spring arm ensures high stability even with collisions
- UL listing (IEC 60601-1, Edition 2, 3, and 3.1)
- User-friendly, smooth-edged design
- Allows for different load levels
- Easy spring arm tension adjustment
- Life-cycle tested



### CEILING TRACKS AND ACCESSORIES



MAVIG, such as radiation protective shields, lamps, injector holders and monitors. (Standard track lengths of 2.5 m (98 in) and 4.0 m (157 in), other lengths (max. 5.0 m) possible on request)

Article Number	Description	M	D
TS1001 TS1002 TS1005	Versatile ceiling track, width 335 mm, length = 2.5 m Versatile ceiling track, width 335 mm, length = 2.5 m, with cable spooler (only for lamps) Versatile ceiling track, width 335 mm, length = 4.0 m	U	Т
TS1005	Versatile ceiling track, width 335 mm, length = 4.0 m, with cable spooler (only for lamps)	w	
E-TS10B06 E-TS10B03	Retrofit cable spooler fitting kit (only for lamps) for track length = 2.5 m Retrofit cable spooler fitting kit (only for lamps) for track length = 4.0 m		
TS10B04 TS10B04/5	Cable holders for the cable track, 3-piece set (recommended for 2.5 m track) Cable holders for the cable track, 5-piece set (recommended for 4.0 m track)		
E-7110286	Brake handle extension for Portegra2 columns on carriage, extension by approx. 270 mm	DG	GS





#### MAVIG Columns for the Portegra2-System

Solid construction for maximum safety.

Many years of development has led to MAVIG's unique steel columns. The proven construction, sturdy design and numerous tests ensure the highest level of safety available during daily use. The patented brake mechanism is a standard for all support systems with carriage. The brake holds the carriage at a fixed position inside the ceiling track, which provides additional safety during use.

#### 360° Column With Carriage

- **360°** rotation on the lower pin Upper, fixed pin electrical,
- with a 235° rotation Load capacity at the end of the
  - spring arm is max. 18 kg for each pin (depending on length)

#### Twin Column With Carriage

- One electrical pin (2) and one standard pin at the same height
- Both pins offer a 235° rotation
- Load capacity at the end of the spring arm is max. 18 kg for each pin (depending on length)

### Article Number

### Description

TS2031 TS2032	360° column with carriage, length = 800 mm 360° column with carriage, length = 570 mm
TS1501	Twin column with carriage, length = 800 mm
TS1502	Twin column with carriage, length = 580 mm
TS1503	Twin column with carriage, length = 460 mm

Special lengths upon request

*360° column with carriage: minimum length = 530 mm* Twin column with carriage: minimum length = 420 mm



TS20321	360° column with spacer bolts on carriage, length = 570 mm
TS15011	Twin column with spacer bolts on carriage, length = 800 mm
TS15021	Twin column with spacer bolts on carriage, length = 580 mm
TS15031	Twin column with spacer bolts on carriage, length = 460 mm

### STATIONARY COLUMNS



#### MAVIG Columns for the Portegra2 system

Solid construction for maximum safety.

Many years of development has led to MAVIG's unique steel columns. The proven construction, sturdy design and numerous tests ensure the highest level of safety available during daily use. The patented MAVIG ceiling anchors offer additional safety. If the ceiling pin is unintentionally loosened, the system will not fall down.



#### **Stationary Twin Column**

- One electrical pin standard pin at the same height
- Both pins allow a 235° rotationLoad capacity at the end of the
- spring arm is max. 18 kg for each pin (depending on length)
- An additional electrical pin can be made upon request



#### Stationary 360° Column

- 360° rotation on the lower pin
- Upper, fixed pin electrical, with 235° rotation possible
- Load capacity at the end of the spring arm is max. 18 kg for each pin (depending on length)

Article Number	Description	
TS2020	Stationary $360^{\circ}$ column, length = 1000 mm	
TS2021	Stationary 360° column, length = 850 mm	
TS2022	Stationary 360° column, length = 650 mm	
TS2023	Stationary 360° column, length = 580 mm	
TS2001	Stationary Twin column, length = 1000 mm	
TS2002	Stationary Twin column, length = 850 mm	
TS2003	Stationary Twin column, length = 580 mm	
TS2004	Stationary Twin column, length = 650 mm	
TS2005	Stationary Twin column, length = 460 mm	
E-TS20B05	Electrical insulation kit for all stationary columns	
Special lengths upon	<b>request</b> 360° stationary column: minimum length = 530 mm	

Twin stationary column: minimum length = 420 mm



### TRIPIN STATIONARY MOUNTED COLUMNS



**TriPinStationary Column** 

2 electrical pins: 3-pole sliding contacts

Different lengths to match room height

Includes steel cable safeguard

Both upper pins offer a 235° rotation; the lower pin has a 360° rotation

Compatible with existing Portegra2 mounting plates and suspension arms

Load capacity at the end of the spring arm is max. 18 kg for each pin (depending on length)

Three pins

#### MAVIG TriPin Columns for the Portegra2 system

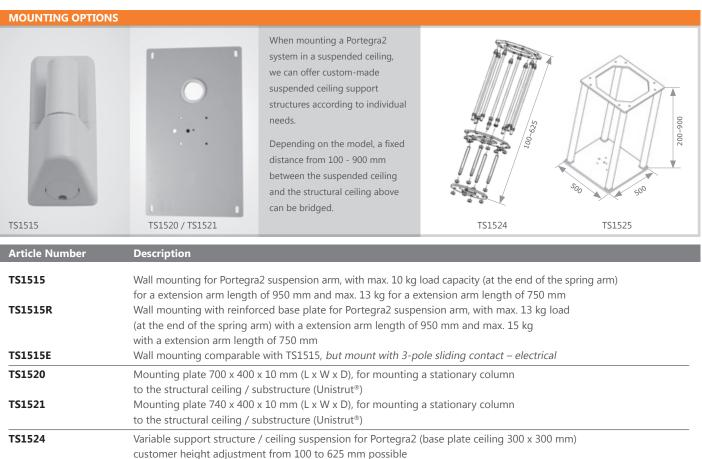
The innovative TriPin ceiling column series expands on Portegra2's successful slim design and flexibility. It provides a cost-effective way to mount three devices to a column so as to save space. The 360° column also offers a high level of security and positioning flexibility.

MAVIG TriPin columns are equipped as standard with two electrical

MAVIG TriPin columns are equipped as standard with two electrical pins for stationary installations.

Article Number	Description	
TS2320 TS2321	Stationary TriPin column, length = 1000 mm Stationary TriPin column, length = 850 mm	VH
TS2322	Stationary TriPin column, length = 580 mm	DG
Special lengths on reque	st Stationary TriPin column: minimum length = 530 mm	

Ceiling column lengths are measured from the top of the mounting flange to the bottom of the column structure.



 TS1525
 Welded support structure / ceiling support for Portegra2 (base plate ceiling 500 x 500 mm) selectable height between 200 and 900 mm, other special lengths on request

ΗZ

MD

UT

D

### **Scattered Radiation Protection**

with Femoral & Radial Access



### ADVANTAGES OF MAVIG'S OT54/94 RADIATION PROTECTION CONCEPT

- Easy integration of the radiation protection concept into room planning
- Reduction of scattered radiation exposure by up to 90% compared to previous models
- Highest possible elimination of underpassing radiation due to the panel curtain and cover (drape)
- Radiation protection shield suitable for femoral and radial artery access due to the specially adapted designs of the shield and the covers (drapes)
- Matching, easy to use, sterile disposable covers for the shields and covers (drapes)
- Greater freedom of movement within safe, protective zones
- Protection of the head (eye lens!) even for tall examiners
- Easy to clean outer material of the panel curtain as well as the covers (drapes)
- Reduced burden on the personnel by wearing lighter protective clothing



### Easy and Simple Operation for Safe Radiation Protection

The lead acrylic radiation protective shields have a lead equivalent of Pb 0.50 mm. The high transmittance of our shields ensures the best visibility, offering extremely low risk of injury for staff and patients thanks to the rounded corners and edges, as well as the shatter-proof material. In an emergency, the shield can be moved out of the way quickly and easily.



Radiation protection sl	nields for Portegra2 are available with different extension arm lengths: Extension arm length 750 mm (Standard) Extension arm length 950 mm					
Article Number	Description					
DT50001	Transparent lead acrylic shield (OT25B05) with body-shaped cut-out for better positioning					
	above the patient, centrally guided, with detachable and height-adjustable handle, weight: 9.8 kg Shield dimensions 600 x 760 mm (W x H), lead equivalent of Pb 0.50 mm, connecting element 800 mm,					
	including non-electrical, preset Portegra2 suspension arm (OT50U010)					
	Lengths: extension arm 750 mm / spring arm 910 mm					
OT90001	Transparent lead acrylic shield (OT25B05) comparable with OT50001, weight: 9.8 kg,	- L				
OT50001V60	but with extension arm of length 950 mm Transparent lead acrylic shield (OT25B050) comparable with OT50001, weight: 9.7 kg,					
5150001000	but with connecting element 600 mm in length					
OT50001I	Transparent lead acrylic shield (OT25B05I) comparable with OT50001, weight: 9.8 kg,					
	but inverse (I) / mirrored shield: body-shaped cut-out on the left					
STEA-OT5	50 sterile <b>disposable covers</b> for complete shield: OT50001, OT50001V60, OT50001I	- 1				
OT50002	Transparent lead acrylic shield (OT25B08), centrally guided, with detachable and height-adjustable handle, weight: 6.5 kg					
	Shield dimensions: 500 x 390 mm (W x H), lead equivalent of Pb 0.50 mm, connecting element 800 mm					
	Including non-electrical, preset Portegra2 suspension arm (OT50U020)					
	Lengths: extension arm 750 mm / spring arm 910 mm	_				
OT50003	Transparent lead acrylic shield (OT40B04) with body-shaped cut-out for better positioning above the patient, laterally guided, weight: 10.8 kg					
	Shield dimensions: 760 x 600 mm (W x H), lead equivalent of Pb 0.50 mm					
	Including non-electrical, preset Portegra2 suspension arm (OT50U030)					
	Lengths: extension arm 750 mm / spring arm 910 mm					
0T50011	Transparent lead acrylic shield (OT25B22) with flexible lead rubber panels in hygienic PVC cover,					
	centrally guided, with detachable and height-adjustable handle, weight: 8.7 kg Shield dimensions: 500 x 390 mm (W x H), lead equivalent of Pb 0.50 mm, connecting element 800 mm					
	Including non-electrical, preset Portegra2 suspension arm (OT50U050)					
	Lengths: extension arm 750 mm / spring arm 910 mm					
OT54001	Transparent lead acrylic shield (OT54B01) with special body-shaped cut-out and radiation protection panels					
	(standard lead) for applications with radial and femoral artery access, centrally guided, with removable and height-adjustable handle, plus box with 50 sterile disposable covers (STEA-OT4), weight: 15.0 kg					
	Shield dimensions: 780 x 900 mm (W x H), lead equivalent of Pb 0.50 mm, connecting element 700 mm					
	Including non-electrical, preset Portegra2 suspension arm (OT60U030)					
	Lengths: extension arm 750 mm / spring arm 910 mm					
OT54001I	Transparent lead acrylic shield (OT54B01I) comparable with OT54001, weight: 15.0 kg,					
OT94001	but inverse (I) / mirrored shield: body-shaped cut-out on the left Transparent lead acrylic shield (OT54B01) comparable with OT54001, weight: 15.0 kg,					
0104001	but extension arm of length 950 mm					
OT94001I	Transparent lead acrylic shield (OT54B01I) comparable with OT94001, weight: 15.0 kg,					
	but inverse (I) / mirrored shield: body-shaped cut-out on the left					
STEA-OT4	50 sterile <b>disposable covers</b> for complete shield: OT54001, OT94001, OT94001I, OT94001I					
OT80001	Transparent lead acrylic sheet (OT40B01) with flexible lead rubber panels in hygienic PVC cover, laterally guided, weight: 6.4 kg					
	Shield dimensions: 400 x 300 mm (W x H), lead equivalent of Pb 0.50 mm					
	Including non-electrical, preset Portegra2 suspension arm (OT50U040)					
	Lengths: extension arm 750 mm / spring arm 910 mm					
ОТ80002	Transparent lead acrylic shield (OT40B02) with flexible lead rubber panels in hygienic PVC cover,					
	laterally guided, weight: 8.9 kg Shield dimensions: 500 x 380 mm (W x H), lead equivalent of Pb 0.50 mm					
	Including non-electrical, preset Portegra2 suspension arm (OT60U010)					
	Lengths: extension arm 750 mm / spring arm 910 mm					
ОТ80003	Transparent lead acrylic shield (OT40B03) with flexible lead rubber panels in hygienic PVC cover,					
	laterally guided, weight: 11.5 kg Shield dimensions: 760 x 350 mm (W x H), lead equivalent of Pb 0.50 mm					
	Including non-electrical, preset Portegra2 suspension arm (OT50U010)					
	Lengths: extension arm 750 mm / spring arm 910 mm					

### RADIATION PROTECTION FOR FACE AND THYROID GLAND INCLUDING PORTEGRA2 SUSPENSION ARM



Effective radiation protection must take particular specificities into account, for example during examinations in the lithotomy position. The newly developed design is excellently suited to application situations where there is very limited space and the examiner must be in close proximity to the patient.

- Effective radiation protection for the examiner's skull and thyroid gland
- Optimised for examinations with limited space, close to the patient
- Drasticly reduces the scattered radiation exposure of the eye lens
- Shape-optimised radiation protection shield made of high-transparency lead acrylic
- Complete compatibility with our proven Portegra2 cover system
- Suitable disposable sterile covers for the lower third of the protection shield

Radiation protective shields for Portegra2 are available with different extension arm lengths:

Extension arm length 750 mm (Standard) Extension arm length 950 mm

Article Number	Description	
OT81001	Transparent lead acrylic shield (OT40B05), e.g. for urological procedures in the lithotomy position, centrally guided, plus a box with 50 sterile disposable covers (STEA-OT6) Shield dimensions: 280 x 420 mm (W x H), lead equivalent Pb 0.50 mm, weight: 4.8 kg Including non-electrical, preset Portegra2 suspension arm (OT50U020), Lengths: extension arm 750 mm / spring arm 910 mm,	
OT91001	Transparent lead acrylic shield (OT40B05) comparable with OT81001, weight: 4.8 kg, but extension arm length 950 mm	
STEA-OT6	Box with 50 sterile disposable covers for complete shield: OT81001, OT91001	

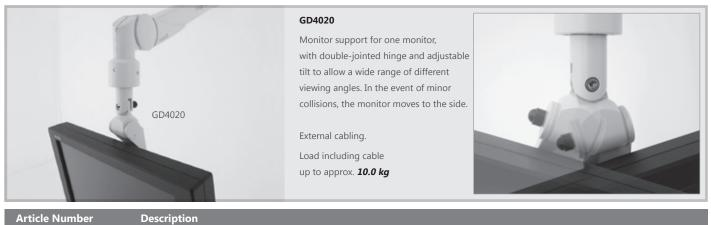


	Sterile disposable covers can be placed above the sterile patient cover. They ensure fast placement and easy removal in an emergency situation, as well as continuous position monitoring.
ST-RZ5AMM for radial artery access	
	out for access via the femoral artery. Ph 0.50 mm
cludes 50 sterile disposable covers (STEA-FSAM)	Suctor access via the terroral artery, 15 0.50 min
adiation protective cover (drape) for access via the cludes 50 sterile disposable covers (STEA-RZAM)	radial artery, Pb 0.50 mm
) sterile <b>disposable covers</b> for radiation protectior ) sterile <b>disposable covers</b> for radiation protectior	
	escription adiation protective cover (drape) with section/cut- cludes 50 sterile disposable covers (STEA-FSAM) adiation protective cover (drape) for access via the cludes 50 sterile disposable covers (STEA-RZAM) o sterile <b>disposable covers</b> for radiation protection

MONITOR SUSPENS	SION, COMPATIBLE WITH THE PORTEGRA2 SYSTEM
	GD4210 and GD4220
	Monitor support for one or two monitor(s).
6	External cabling.
Marc	Maximum load weight up to approx. 15.0 kg
GD4220	
Article Number	Description
GD4210	Single monitor support* for one monitor up to 19", VESA adapter 75/100 mm
GD4210-L	Single monitor support for one monitor up to 21°/24″. VESA adapter 75/100 mm

GD4210-L	Single monitor support* for one monitor up to 21"/24", VESA adapter 75/100 mm	
GD4210-XL	Single monitor support* for one monitor up to 27", VESA adapter 75/100 mm	
GD4220	Dual monitor support* for monitors up to 19", VESA adapter 100 mm	
GD4220-L	Dual monitor support* for monitors up to 21"/24", VESA adapter 100 mm	
GD4220-XL	Dual monitor support* for monitors up to 24"/26", VESA adapter 100 mm	
	* Monitor support without extension / spring arm, cabling and monitor(s).	

PLEASE NOTE: A monitor data sheet, which includes housing outer dimensions, VESA format and positioning as well as weight without stand and with cable is required for correct selection of the suspension arm.



Article Number

GD4020

Single monitor support\* for one 15" to 17" displays, VESA adapter 100 mm \* Monitor support without extension / spring arm, cabling and monitor(s).

PLEASE NOTE: A monitor data sheet, which includes housing outer dimensions, VESA format and positioning as well as weight without stand and with cable is required for correct selection of the suspension arm.



			r <b>internally wired ceiling support systems</b> e, such as hybrid rooms or stricter hygienic requirements,
		increasing the need for internal wiring.	
	sup	oport system to enable the concealment	/IG has further developed its well-known Portegra2 ceiling of data- / image cables internally. Radiation protection ombined in one system – without external cable routing.
	vari		signal through the system and must be combined with n your monitor or device (e.g. DVI, VGA or others).
GD422	01		
	PORTEGRA 2,		
1	(stationary system) of of	1000 mm, alternatively 850 mm or 580 r	0), a stationary TriPin column with a length mm, a Portegra2i extension arm in lengths a length of 910 mm and a GD42 monitor
T	Suitable for most mo	nitors up to 24" / 26". Internal cabling is	ensured by CAT 7 data and power cables.
rticle Number	Portegra2i Column / Length	Extension Arm Length	Monitor Support
T2ITP71 T2ITP72	TriPin / 1000, 850 or 580 mm TriPin / 1000, 850 or 580 mm	750 mm 750 mm	GD4210i for one monitor GD4220i for two monitors
T2ITP91 T2ITP92	TriPin / 1000, 850 or 580 mm TriPin / 1000, 850 or 580 mm	950 mm 950 mm	GD4210i for one monitor GD4220i for two monitors
ł	(stationary system) of in		
- H	Suitable for most mo	nitors up to 24" / 26". Internal cabling is	ensured by CAT 7 data and power cables.
rticle Number	Portegra2i Column / Length	Extension Arm Length	Monitor Support
Γ2Ι36071	360° / 1000, 850, 650 or 580 mm	750 mm	GD4210i for one monitor
T2I36072	360° / 1000, 850, 650 or 580 mm	750 mm	GD4220i for two monitors
T2I36091 T2I36092	360° / 1000, 850, 650 or 580 mm 360° / 1000, 850, 650 or 580 mm	950 mm 950 mm	GD4210i for one monitor GD4220i for two monitors
	(stationary system) of ex 91	1000 mm, alternatively 850 mm, 650 mr ttension arm in lengths of 750 mm or 950 10 mm and a GD42 monitor support for 2	0 mm, a spring arm with a length of 1 or 2 monitors.
		, , , , , , , , , , , , , , , , , , , ,	ensured by CAT 7 data and power cables.
rticle Number	Portegra2i Column / Length	Extension Arm Length	Monitor Support
T2ITW71 T2ITW72	Twin / 1000, 850, 650, 580 or 460 m		GD4210i for one monitor
1211 VV / Z	Twin / 1000, 850, 650, 580 or 460 m Twin / 1000, 850, 650, 580 or 460 m		GD4220i for two monitors GD4210i for one monitor
PT2ITW91	1000, 000, 000, 000 01 400 II		

# LED LAMPS

# **Overview of Technical Data**

The latest generation of lamps with LED (Light Emitting Diode) technology makes it easier for users to work and concentrate for long periods without fatigue.

LED lamps are designed to make the finest colour changes and structures visible in the wound area, with natural colour rendering, precise illumination of the wound area and easy positioning of the lamp body.







		-	~	
Technical Data	LED120F	YLED-1F	LED150F	
Article no. of lamp including suspension arm (extension arm 750 mm)	LE70041	LE7017100	LE7026100	
Article no. of lamp including suspension arm (extension arm 950 mm)	LE90041	LE9017100	LE9026100	
Article no. of lamp including spring arm only	-	LE6017100	LE6026100	
Central illuminance (at 1 m distance)	40,000 lx	70,000 lx	110,000 lx	
Colour temperature (± 200 K)	4300 K	4100 K	4500 K	
Colour rendering index R <sub>a</sub>	≤ 95	≤ 95	≤ 95	
Focusable illuminated field size (at 1 m distance)	140 - 250 mm	140 - 250 mm	180 - 250 mm	
Electronic brightness control (dimming range)	50 - 100%	50 - 100%	50 - 100%	
		5% (Endo)	5% (Endo)	
Temperature increase in the head area	≤ 0.5 K	≤ 0.5 K	≤ 0.5 K	
Power consumption (total)	18 VA	≤ 24 VA	35 VA	
Mains voltage and frequency (100–240 VAC at 50–60 Hz)	$\checkmark$	$\checkmark$	$\checkmark$	
Power supply unit / power supply	External	► Internal	External	
Number of LED modules	12	17	26	
Service life of lamp	≥ 50,000 h	≥ 50,000 h	≥ 50,000 h	
Working range	70 - 140 cm	70 - 140 cm	70 - 140 cm	
Height adjustment (on Portegra2 spring arm)	117 cm	117 cm	117 cm	
Sterilisable handle	$\checkmark$	$\checkmark$	$\checkmark$	
Dimensions of the lamp body	29 cm Ø	28 x 36 cm	40 cm Ø	
HD remote camera (wireless)	-	-	-	
Light head weight	1.9 kg	2.4 kg	3.5 kg	
Pollutant-free in accordance with EU Directive	2011/65/EU	2011/65/EU	2011/65/EU	
	RoHS compliant	RoHS compliant	RoHS compliant	
IP protection class	IP42	▶ IP44	IP42	
Fire protection class	V0	VO	VO	
Medical Product - (EU) 2017/745 MDR	$\checkmark$	$\checkmark$	$\checkmark$	
Usage in accordance with DIN VDE 0100-710	$\checkmark$	$\checkmark$	$\checkmark$	
Certified	CE / NRTL	CE / NRTL	CE / NRTL	



ΟΤ

GD

LE

ΗZ

MD

UT

WD

DGS

With a continuous illumination time of at least 50,000 hours, or four and a half years, our LEDs have an enormously long service life and therefore help to protect the environment. LEDs are also insensitive to vibrations. This enables them to be used under the toughest of mechanical stress.





LED3 SC LE70072 LE90072 LE70072FA 160,000 lx 4500 K ≤ 95 170 - 280 mm
LE90072 LE70072FA 160,000 lx 4500 K ≤ 95
LE70072FA 160,000 lx 4500 K ≤ 95
160,000 lx 4500 K ≤ 95
4500 K ≤ 95
≤ 95
170 - 280 mm
50 - 100%
5% (Endo)
≤ 0.5 K
45 VA
$\checkmark$
External
56
≥ 50,000 h
60 - 150 cm
117 cm
$\checkmark$
57 cm Ø
-
14.0 kg
2011/65/EU
oHS compliant
IP42
V0
$\checkmark$
$\checkmark$
CE / NRTL
-

\*MC

\*SC

## **LED LAMPS**

# Modern Illumination for Real Working Success



- ▶ With integrated wide-range power supply unit
- Splash water protection protection class IP44
- ▶ High luminosity: 70,000 lux at less than 24 VA of power consumption

### LAMPS INCLUDING PORTEGRA2 SUSPENSION ARM



### The Latest Technology

Our LED lamps enable optimal examination and operating conditions thanks to:

Plastic depth illumination

MANC

- Daylight properties with up to 160,000 lux
- Reduction of heat radiation to an absolute minimum ( < 0.5 K )</p>
- ► High-contrast colour rendering R<sub>a</sub> 96, for the detection of the finest colour nuances in tissues

All lamps are NRTL certified and delivered including an appropriate extension arm of 750 or 950 mm in length and a 910 mm long spring arm.





LED lamps for Portegra		ttension arm length 750 mm <i>(Standard)</i> ttension arm length 950 mm	тѕ
Article Number	Description	Lux	07
LE70041	LED120F, focusable LED examination lamp with sterilisable handle, including electrical and preset Portegra2 suspension arm (LE70U550): extension arm 750 mm / spring arm 910 mm, external power supply u		OT GD
LE90041	LED120F, comparable with LE70041, but suspension arm (LE90U510): e.	xtension arm 950 mm 40,000	
LE7017100	YLED-1F, focusable LED examination light and small surgical light with handle, including electrical and preset Portegra2 suspension arm (LE7 extension arm 750 mm / spring arm 910 mm, internal power supply u	0U510):	LE
LE9017100	YLED-1F, comparable with LE7017100, but suspension arm (LE90U510):	extension arm 950 mm 70,000	HZ
LE7026100	LED150F, focusable LED examination light and small surgical light with handle, including electrical and preset Portegra2 suspension arm (LE7 extension arm 750 mm / spring arm 910 mm, external power supply u	0U550):	MD
LE9026100	LED150F, comparable with LE7026100, but suspension arm (LE90U510)		
LE70045	LED2 MC, multi colour LED for examination and minor surgery, with sterilisable handle, including electrical and preset Portegra2 susp arm (LE70U627): extension arm 750 mm / spring arm 910 mm, externa		UT
LE90045	LED2 MC, comparable with LE70045, but suspension arm (LE90U620):		WD
LE70044	LED2 SC, single colour LED for examination and minor surgery, with sterilisable handle, including electrical and preset Portegra2 susp arm (LE70U626): extension arm 750 mm / spring arm 910 mm, extern	al power supply unit	VH
LE90044	LED2 SC, comparable with LE70044, but suspension arm (LE90U620):	extension arm 950 mm 115,000	
LE70074	LED3 MC, multi colour surgical LED lamp, sterilisable handle, including electrical and preset Portegra2 suspension arm (LE70U620:) extension arm 750 mm / spring arm 910 mm, external power supply u		DG
LE90074	LED3 MC, comparable with LE70074, but suspension arm (LE90U620): e	extension arm 950 mm 140,000	GR
LE70072	LED3 SC, single colour surgical LED lamp, sterilisable handle, including electrical and preset Portegra2 suspension arm (LE70U620:) extension arm 750 mm / spring arm 910 mm, external power supply u		
LE90072	LED3 SC, comparable with LE70072, but suspension arm (LE90U620): ex	xtension arm 950 mm 160,000	
LE7056110	LED3 MC Smart, multi colour operation LED light with video preparati and sterilisable handle, including electrical and preset Portegra2 susp arm (LE70U620): extension arm 750 mm / spring arm 910 mm, externa	ension	
E-7110081	Replacement / additional sterilisable handle for all MAVIG LED lamp n	nodels	

LED lamps for the Portegra2 system

Spare Parts

The LED3 Smart lamps can be used with a camera system available as an optional extra.

	Article Number	Description
Camera	КАМ02	HD wireless camera for LE7056110 (LED3 MC Smart, see above), 30x optical zoom, 12x digital zoom, resolution 1920 x 1080 pixels, auto-focus, automatic brightness control, image rotation includes control unit (remote control) for video system

If you require spare parts for MAVIG LED lamps, please contact directly at: (Please note: does not apply to spare parts for the suspension arm)

Dr. Mach GmbH & Co. KG Flossmannstrasse 28, D-85560 Ebersberg, Germany

Phone +49 (0) 8092 / 20 93-0 Fax +49 (0) 8092 / 20 93-50 e-Mail info@dr-mach.de

	GD45E Instrument / Device Holder
	With Portegra2 system suitable for ceiling or wall mounting
	Max. load up to 11.5 kg (please specify load when ordering)
	Equipped with 2 sockets (SchuKo, CEE 7/3)
	Maximum system power: 100 - 240 VAC, 50 - 60 Hz, at max. 15A
GD45E Article Number	Description
GD45E	Instrument / device holder* without Portegra2 suspension arm (max. 11.5 kg load capacity)
GD45E75-70120	Instrument / device holder* for max. 5.5 kg load capacity, including matching, electrical
	Portegra2 suspension arm (extension arm length: 750 mm)
GD45E75-70180	Instrument / device holder* for max. 11.5 kg load capacity, including matching, electrical
	Portegra2 suspension arm (extension arm length: 750 mm)
	Fortegraz suspension and (extension and engli). 750 mm/

GD45E95-70120Instrument / device holder\* for max. 5.5 kg load capacity, including matching, electrical<br/>Portegra2 suspension arm (extension arm length: 950 mm)GD45E95-70150Instrument / device holder\* for max. 8.5 kg load capacity, including matching, electrical

Portegra2 suspension arm (extension arm length: 950 mm)

\* Instrument / device holder without device(s)



PORTEGRA2 SUSPE	NSION ARM (EXTENSION / SPRING ARM) FOR EQUIPMENT UP T	ГО 18 KG	
		Patented by MAVIG:	
		A sophisticated safety collar prevents the separation of the connection joint. The patented, internal safety spring keeps the connection from loosening, allowing for a long	0
	5	and trouble-free product life. An internal steel safety cable provides maximum safety	G
	MAVIG	even after many years of use. The dimensions and angles of movement of the suspension arms ensure that X-ray protection and equipment can be arranged at all times in	L
~	PORTEGRA	an optimum manner.	H
-	a2 Suspension Arms Offer Maximum Safety.		М
<b>.</b> .	on arms offer maximum flexibility. The extension / spring arm combination ena ion protection shields, lamps, monitors, injectors and other accessories can be		
The extension / spring a	rm combination offers a large range of different load bearing capacities:		U
Multiple load bearin	with a extension arm of 750 or 950 mm and spring arm of 910 mm g capacities of the spring arms: 3.5 - 7.0 kg, 7.0 - 12.0 kg, 12.0 - 18.0 kg		W
	astic covers to protect from collision damage cable provides safe support even after many years of service		
,	ollar guarantees a firm connection with the shield		V
Portegra2 suspension or non-electrical.	arms can be ordered with a short (750 mm) or long extension arm (950 mm	m), either electrical 🥑 for use with lamps	D
Article Number	Description		G
E-LE75-3570	Suspension arm: weight class 3.5 - 7.0 kg, electrical, extension a	arm 750 mm, spring arm 910 mm	G
E-LE75-70120	Suspension arm: weight class 7.0 - 12.0 kg, electrical, extension		
E-LE75-120180	Suspension arm: weight class 12.0 - 18.0 kg, electrical, extensio		
E-LE95-3570 E-LE95-70120	Suspension arm: weight class 3.5 - 7.0 kg, electrical, extension a Suspension arm: weight class 7.0 - 12.0 kg, electrical, extension		
E-LE95-120150	Suspension arm: weight class 1.0 - 12.0 kg, electrical, extension Suspension arm: weight class 12.0 - 15.0 kg, electrical, extension		
E-OT75-3570	Suspension arm: weight class 3.5 - 7.0 kg, extension arm 750 m		
E-OT75-70120	Suspension arm: weight class 7.0 - 12.0 kg, extension arm 750		
E-OT75-120180	Suspension arm: weight class 12.0 - 18.0 kg, extension arm 750	-	
E-OT95-3570 E-OT95-70120	Suspension arm: weight class 3.5 - 7.0 kg, extension arm 950 m Suspension arm: weight class 7.0 - 12.0 kg, extension arm 950 r		

Suspension arm: weight class 12.0 - 15.0 kg, extension arm 950 mm, spring arm 910 mm

E-OT95-120150

### Hybrid Central Axis

# **HYBRID CENTRAL AXIS** The Support Arm System For Greater Reach

This support arm system is equipped with extra long extension arms to give the system an extended and stable reach. This is especially useful for crowded ceiling space in today's multifunctional rooms such as the so called "hybrid rooms" or to keep needed equipment outside of the sterile zone.

The system can support up to two suspension arms, each able to carry a weight of 21 kg respectively. The possibility of 360° rotation and the choice of multiple arm lengths ensure greater flexibility when it comes to room planning and the positioning of equipment.

MAVIG

### Device Holder (e.g.)



(Individual products/ solutions on request.)

### Lamps for the Hybrid Central Axis







LE6056110

#### see also pages 18 - 21

27710










Page 27

Page 27



OT54001FA

OT80002FA

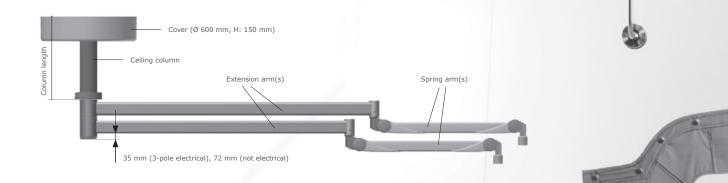
25

### Hybrid Central Axis

# **HYBRID CENTRAL AXIS**

MAVIC

# Can be individually combined for up to two devices with max. 21 kg each



### CEILING MOUNTING OPTIONS FOR THE HYBRID CENTRAL AXIS

### Mounting Plate or Variable-height Ceiling Substructure

Mounting plate (HZP03) and ceiling substructures (HZP01, HZP02) allow the installation to be adapted to the respective ceiling. It is irrelevant whether the system is installed on a solid ceiling, track (HALFEN/Unistrut®) or a suspended ceiling.

Unevenness in the ceiling or minor incorrect measurements can thus be compensated for with little effort. The customer can independently adjust the desired length of the ceiling substructures.







	The hybrid central axis	system gives you the opportunity to individually assemble the system you want from a variety of components.	TS
J	Article Number	Description	0.7
Iduou	HZP01	Suspended ceiling support (length max. approx. 1000 mm) with mounting and interface plate for system alignment or with distance between structural ceiling and suspended ceiling of 200 to max. 1000 mm, including mounting accessories for HZA ceiling mount	OT GD
IIISIAIIAUU	HZP02 HZP03	Suspended ceiling support with interface plate for system alignment or at a distance between structural and suspended ceiling of max. 200 mm, including mounting accessories for the HZA ceiling mount Ceiling mounting plate (15 x 740 x 740 mm (H x W x D)), suitable for HALFEN/Unistrut <sup>®</sup> systems), including mounting mounting accessories for the HZA ceiling mount	LE
COLUTINO	HZS200 HZS250 HZS300 HZS500	200mm ceiling column including cover (Ø 600mm) 250mm ceiling column including cover (Ø 600mm) 300mm ceiling column including cover (Ø 600mm) 500mm ceiling column including cover (Ø 600mm)	HZ MD
lipnn / aif	HZAL1A145 HZAL1A160 HZAL1A175	Single extension arm: non-electrical, 1450 mm Single extension arm: non-electrical, 1600 mm Single extension arm: non-electrical, 1750 mm	UT
Exterision Anns (single / uuar)	HZAL1E145 HZAL1E160 HZAL1E175	Single extension arm: electrical for lamps – 3-pole contact, 1450 mm Single extension arm: electrical for lamps – 3-pole contact, 1600 mm Single extension arm: electrical for lamps – 3-pole contact, 1750 mm	WD
EXIGUISION	HZAL2EA145 HZAL2EA160 HZAL2EA175	Dual extension arms: electrical for lamps – 3-pole contact (1450 mm) & non-electrical (1300 mm) Dual extension arms: electrical for lamps – 3–pole contact (1600 mm) & non-electrical (1450 mm) Dual extension arms: electrical for lamps – 3-pole contact (1750 mm) & non-electrical (1600 mm)	VH DGS
	OT50001FA OT50001V60FA OT50001IFA	Shield OT25B05 (800 mm connection element) + 910 mm long spring arm preset for shield's weight Shield OT25B050 (600 mm connection element) + 910 mm long spring arm preset for shield's weight Shield OT25B05 reversed + 910 mm long spring arm preset for shield's weight	GR
(sulling)	OT54001FA OT54001IFA OT50003FA OT80002FA	Shield OT54B01 + 910 mm long spring arm preset for shield's weight Shield OT54B01I reversed + 910 mm long spring arm preset for shield's weight Shield OT40B04 + 910 mm long spring arm preset for shield's weight Shield OT40B02 + 910 mm long spring arm preset for shield's weight	
בוום הפעונפא (אוופומא, ווטוונא)	LE6017100 LE6026100 LE70044FA LE70045FA	YLED-1F, LED lamp + 910 mm long spring arm preset for lamp's weight + internal power supply unit LED150F, LED lamp + 910 mm long spring arm preset for lamp's weight + external power supply unit LED2 SC lamp + 910 mm long spring arm preset for lamp's weight + external power supply unit LED2 MC lamp + 910 mm long spring arm preset for lamp's weight + external power supply unit	
	LE70072FA LE70074FA LE6056110	LED3 SC lamp + 910 mm long spring arm preset for lamp's weight + external power supply unit LED3 MC, lamp + 910 mm long spring arm preset for lamp's weight + power supply unit LED3 Smart, MC lamp with video preparation, preset 910 mm spring arm and external power supply unit	

Please note: For full shield and LED lamp descriptions see pages 12 - 13 and 18 - 21.

### MONITOR SUSPENSION SYSTEMS





ΟΤ

GD

1.5

ΗZ

MD

WD

DGS

# MONITOR SUSPENSION SYSTEMS Robust, Compact and Versatile

For decades now, MAVIG has enjoyed being the first choice in monitor support systems. The stable, high-quality systems are perfectly designed for the daily needs of hospitals or radiology practices.

In addition, our monitor supports offer the utmost safety with high flexibility. Monitors of all manufacturers can (if they are equipped with a VESA adapter on the rear) be mounted and aligned without any problems.

MAVIG life cycle testing ensures 100% quality for all products delivered.



# **MONITOR SUSPENSION SYSTEMS** Overview of Technical Data

Sleek, versatile and compact for easy installation and trouble-free use. Please use this overview to decide which monitor support system is right for your needs.

Antistatic casters

What do you require?

- Stationary mounted or a track system?
- Number and size of monitors to be mounted?
- Weight category / load capacity on monitor holder
- Cabling of monitors, internal or external

Our specialists will be happy to answer any further questions you may have regarding product selection or installation services.

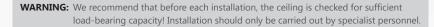
			3	The second
Technical Data		GD4020	GD4210	GD4220
Monitor support system	for Portegra2 / Portegra2i	√ / -	$\sqrt{1}$	$\checkmark / \checkmark$
Ceiling-mounted monitor	r support system (complete system)	-	-	-
Stationary mounting		(via PT2)	(via PT2 / PT2i)	(via PT2 / PT2i)
Ceiling track, optional		(via PT2)	(via PT2)	(via PT2)
Mobile system		-	-	-
Suitable for monitor(s):	Quantity	1	1	2
	Size	15" to 17"	up to 19" (GD4210)	up to 19" (GD4220)
			up to 21/24" (GD4210-L)	up to 21/24" (GD4220-L)
			up to 27" (GD4210-XL)	up to 24/26" (GD4220-XL)
System range:	Extension arm	750 mm / 950 mm	750 mm / 950 mm	750 mm / 950 mm
	Spring arm	910 mm	910 mm	910 mm
Load capacity on monitor	r support (depending on version)	max. 10.0 kg	max. 15.4 kg	max. 15.0 kg
Special features	Cardanic joint	-	-	-
	Internal wiring	-	✓ (PT2i only)	✓ (PT2i only)
	Handle/handle bar	-	$\checkmark$	$\checkmark$



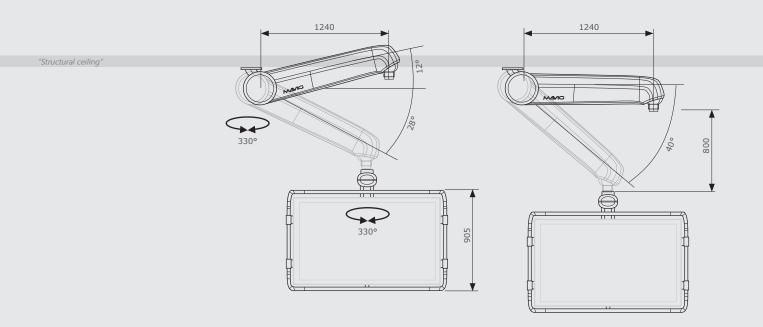
				от
Warning:	We recommend that before each insta Installation should only be carried out		r sufficient load-bearing capacity	GD
Please note:	To deliver the correct modified monito Monitor data sheet including housing	dimensions, VESA format and p		LE
	as well as weight without stand and w	ith cable		HZ
		Ő	****	4 MD
	2			UT
				WD
GD50	GD60	GD60 Dual	MD71	VH
_	-	-	-	
$\checkmark$	$\checkmark$	$\checkmark$	-	DGS
$\checkmark$	$\checkmark$	$\checkmark$	-	
$\checkmark$	$\checkmark$	-	-	GR
	-	-	1	
1–4	1 or 4–8	1 or 4–8	1–3	
up to 32" (1x)	up to 60"	up to 60"	up to 32" (1x)	
up to 32" (2x)			up to 27" (2x/3x)	
up to 22" (3x/4x)				
1200 mm	-	1000 mm	-	
1010 mm	1240 mm	1240 mm		
max. 23.5 kg	max. 120.0 kg	max. 120.0 kg	max. 12.0 kg per VESA	
-	$\checkmark$	$\checkmark$	-	
$\checkmark$	$\checkmark$	$\checkmark$	$\checkmark$	
Lateral/rotating	Lateral/rotating	Lateral/rotating	$\checkmark$	
-	-	-	$\checkmark$	

# GD60: Versatile & Ideal For Large Monitors Individual and Efficient

- Stationary mounted
- MAVIG ceiling track (width 710 mm)
- Suitable for OEM ceiling tracks
- Long reach thanks to spring arm length of 1240 mm
- Heavy weight loads up to 120.0 kg / 264.5 lbs possible
- Number of monitors: depending on configuration 1 or 4–8 displays, monitor / display sizes up to 60" possible
- Cardanic joint for more security in case of collision



GD60 dimensions: basic model with both spring arm versions (-12° to +28° or 0° to 40°, please specify when ordering)



MANO

MAVIC



TS

ΟΤ

GD

LE.

ΗZ

MD

UΤ

/D

### MONITOR SUSPENSION SYSTEM GD60 WITH SPRING ARM



#### GD60 - The Versatile Monitor Suspension System for up to 8 Monitors

Our patented cardanic joint, automatic weight balancing, free-moving operation, as well as integrated cabling and the rapid installation of different monitor sizes are only some of the many features that distinguish the GD60. The system is designed for heavy load conditions, supporting a weight capacity of up to 120.0 kg / 264.5 lbs.

The suspension allows fast movements if the monitors have to move in an emergency. This reduces friction effects and prolongs the lifetime of the system.

Other specific monitor support variations for the GD60, with different frame constructions, colours etc. (customer models: GE, Siemens, Philips, Dräger ...) available on request.

Article Number	Description	Cabling	
GD60W-4.1-F/A	For 4 monitors, in a row	Basic (earth cable, power cable)	
GD60W-4.2-F/A	For 4 monitors, double row	Basic (earth cable, power cable)	
GD60W-6-F/A	For 6 monitors, double row	Basic (earth cable, power cable)	
GD60W-8-F/A	For 8 monitors, double row	Basic (earth cable, power cable)	
GD60W-W-P/A	For (single) monitors up to 60" up to 80.0 kg including an external protective frame/guard	Basic (earth cable, power cable)	
GD60W-HL-P/A	For (single) monitors up to 60" up to 120.0 kg including an external protective frame/guard	Basic (earth cable, power cable)	
GD60-Z	VESA adapter + 1x BNC cable (30 m) for adding	an additional backup monitor	

WARNING: A ceiling mounting option must be selected for a complete system. See system enhancements/modifications below.

The GD60 system with spring arm can be mounted in different ways. If you have any questions, we are happy to help.





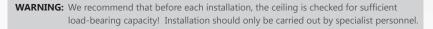


TS1560 Ceiling Mounting Plate

Article Number	Description
TS1560	Ceiling mounting plate (489 x 412 mm) for GD60, pre-assembled
GDD60	Ceiling column/suspended ceiling support (column length: 60 to 500 mm) including matching mounting plate
TS1061-SET TS1060-SET	Set consisting of: 2.50 m track, reinforced carriage, mounting accessories, and cable holder Set containing a 4.25 m track, reinforced carriage, mounting accessories, and cable holder

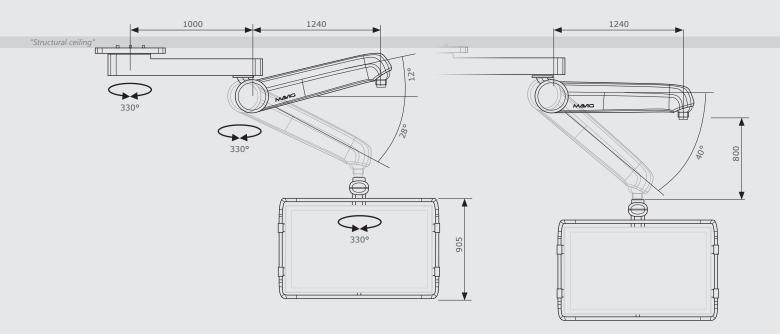
# GD60 With Extension Arm For Greater Reach Individual and Efficient

- Maximum system/suspension arm range of 2240 mm
- Patented cardanic joint = collision protection
- Internal cabling available, e.g. with mains cables
- Friction adjustable arm joints for a brake-free system
- Stationary mounting with max. +12° up / -28° down movement
- Each joint with 330° rotation / rotation stop
- Load capacity: large monitors up to 60" / 120.0 kg
- Virtually maintenance-free system
- Convenient installation



GD60 dimensions: basic model with extension arm and in both spring arm versions (-12° to +28° or 0° to 40°, please specify when ordering)

MAVIC





D

D

mong leading medical technology outfitters. Designed for heavy weights up to 20 kg, the GD60 is the perfect solution for large screens. he dual version of the GD60 with the extension arm enables monitors to be uspended over a larger radius. The range means minimal space requirements ceiling) around the patient table and, if required, the system can be easily laced outside the sterile zone. Other specific monitor support variations for the GD60, with different rame constructions, colours etc. (customer models: GE, Siemens, Philips, Dräger) vailable on request.
he dual version of the GD60 with the extension arm enables monitors to be uspended over a larger radius. The range means minimal space requirements ceiling) around the patient table and, if required, the system can be easily laced outside the sterile zone. Other specific monitor support variations for the GD60, with different rame constructions, colours etc. (customer models: GE, Siemens, Philips, Dräger)
uspended over a larger radius. The range means minimal space requirements ceiling) around the patient table and, if required, the system can be easily laced outside the sterile zone. Other specific monitor support variations for the GD60, with different rame constructions, colours etc. (customer models: GE, Siemens, Philips, Dräger)
ceiling) around the patient table and, if required, the system can be easily laced outside the sterile zone. Other specific monitor support variations for the GD60, with different rame constructions, colours etc. (customer models: GE, Siemens, Philips, Dräger)
laced outside the sterile zone. Dther specific monitor support variations for the GD60, with different rame constructions, colours etc. (customer models: GE, Siemens, Philips, Dräger)
Other specific monitor support variations for the GD60, with different rame constructions, colours etc. (customer models: GE, Siemens, Philips, Dräger)
rame constructions, colours etc. (customer models: GE, Siemens, Philips, Dräger)
vailable on request.
for a large monitor up to 60″ or 4–8 smaller monitors (plus cabling) Cabling
Basic (earth cable, power cable)
g Basic (earth cable, power cable)

WARNING: A ceiling mounting option must be selected for a complete system. See system enhancements/modifications below.

The GD60 system with the extension arm and spring arm can be extended/supplemented and modified in various ways. If you have any questions, we are happy to help.

MONITOR SUSPENSION SYSTEM GD60 WITH EXTENSION AND SPRING ARM

GD60D032	GD60D022	GD60D012

### **Suspended Ceiling Supports**

The length of the respective suspended ceiling support can be adjusted independently by the customer in the corresponding areas on site or can be shortened if necessary.

**WARNING:** The ceiling/suspended ceiling supports are not compatible with the GD60 system with spring arm only.



Article Number	Description	
GD60D032 GD60D022 GD60D012	Long suspended ceiling support (variable distance: 610 - 1,115 mm), including mounting plate Medium suspended ceiling support (variable distance: 175 - 610 mm), including mounting plate Short suspended ceiling support (variable distance: up to 175 mm), including mounting plate	
GD60DUAL	GD60 extension arm (static mounting only), for 1000 mm greater reach of the system	

35

MONITOR SUSPENSION SYSTEMS

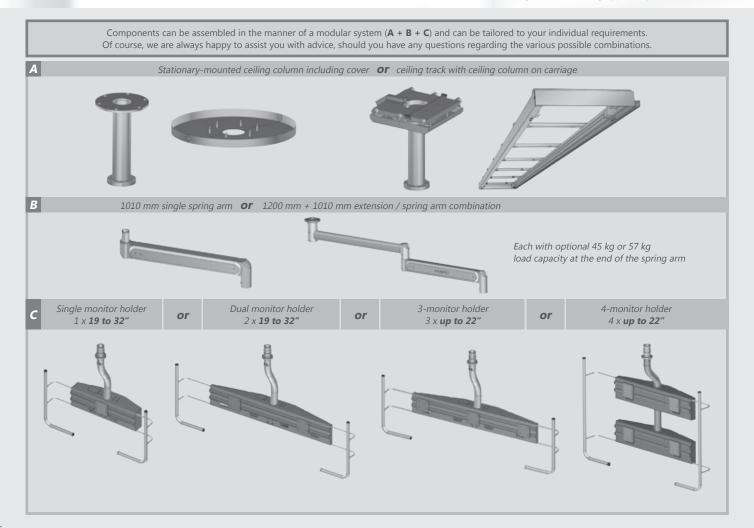
# GD50 Family – The New Medium-Load Monitor Suspension System Individually Configurable

With the increasing number of clinical applications and evolving spaces, MAVIG has expanded its previous generation of medium-load monitor suspension systems into a versatile product that meets the ever-growing needs of users.

- Stationary or carriage ceiling mounting with column lengths from 150 to 500 mm
- Mounting on ceiling tracks 2,500 or 4,000 mm in length
- Single spring arm with 1010 mm length or suspension arm as combination spring arm and extension arm with 1010 mm plus 1200 mm length
- Maximum load capacity at the end of the spring arm (without monitor support) up to 45.0 kg or 57.0 kg
- Adjustable rotation stop in 60° steps (spring arm – monitor support)
- Vertical movement spring arm from +28° to -40°
- All components earthed, internal wiring optional on request (DVI, CAT 7, BNC)
- Different monitor sizes (19 32") and number (1 4) (other monitor sizes upon request)



**Warning:** We recommend that before each installation, the ceiling is checked for sufficient load-bearing capacity! Installation should only be carried out by specialist personnel.



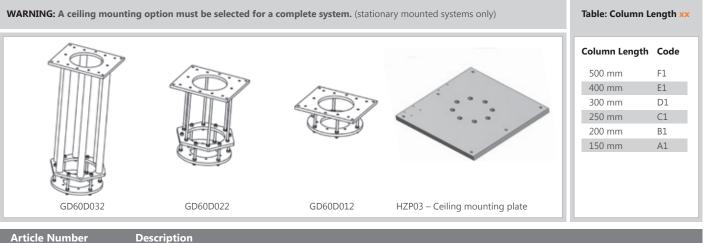


٦S

#### GD50 FAMILY: MEDIUM LOAD MONITOR SUSPENSION SYSTEM

The GD50 monitor suspension system is available in several different versions. Choose from the following systems the one suitable for you and complete the code of the desired column length you require within the article number – digits xx (see table below on the right side).

Article Number	Description	
GD5000xx1Z01AAZ1Z1	GD50 for stationary mounting, spring arm only, max. 45 kg load capacity, for 1 monitor	GD
GD5000xx1Z01ABZ1Z1	GD50 for stationary mounting, spring arm only, max. 45 kg load capacity, for 2 monitors	
GD5000xx1Z01ACZ1Z1	GD50 for stationary mounting, spring arm only, max. 45 kg load capacity, for 3 monitors	
GD5000xx1Z01ADZ1Z1	GD50 for stationary mounting, spring arm only, max. 45 kg load capacity, for 4 monitors	LE
GD5000xx1Z02AAZ1Z1	GD50 for stationary mounting, spring arm only, max. 57 kg load capacity, for 1 monitor	
GD5000xx1Z02ABZ1Z1	GD50 for stationary mounting, spring arm only, max. 57 kg load capacity, for 2 monitors	HZ
GD5000xx1Z02ACZ1Z1	GD50 for stationary mounting, spring arm only, max. 57 kg load capacity, for 3 monitors	
GD5000xx1Z02ADZ1Z1	GD50 for stationary mounting, spring arm only, max. 57 kg load capacity, for 4 monitors	
GD5000xx1Z03AAZ1Z1	GD50 for stationary mounting, extension & spring arm, max. 45 kg load capacity, for 1 monitor	MD
GD5000xx1Z03ABZ1Z1	GD50 for stationary mounting, extension & spring arm, max. 45 kg load capacity, for 2 monitors	
GD5000xx1Z03ACZ1Z1	GD50 for stationary mounting, extension & spring arm, max. 45 kg load capacity, for 3 monitors	UT
GD5000xx1Z03ADZ1Z1	GD50 for stationary mounting, extension & spring arm, max. 45 kg load capacity, for 4 monitors	
GD5000xx1Z04AAZ1Z1	GD50 for stationary mounting, extension & spring arm, max. 57 kg load capacity, for 1 monitor	
GD5000xx1Z04ABZ1Z1	GD50 for stationary mounting, extension & spring arm, max. 57 kg load capacity, for 2 monitors	WD
GD5000xx1Z04ACZ1Z1	GD50 for stationary mounting, extension & spring arm, max. 57 kg load capacity, for 3 monitors	
GD5000xx1Z04ADZ1Z1	GD50 for stationary mounting, extension & spring arm, max. 57 kg load capacity, for 4 monitors	VH
GD5025Z00xx1AAZ1Z1	GD50 on 2.5 m ceiling track, spring arm only, max. 45 kg load capacity, for 1 monitor	
GD5025Z00xx1ABZ1Z1	GD50 on 2.5 m ceiling track, spring arm only, max. 45 kg load capacity, for 2 monitors	
GD5025Z00xx1ACZ1Z1	GD50 on 2.5 m ceiling track, spring arm only, max. 45 kg load capacity, for 3 monitors	DGS
GD5025Z00xx1ADZ1Z1	GD50 on 2.5 m ceiling track, spring arm only, max. 45 kg load capacity, for 4 monitors	
GD5025Z00xx2AAZ1Z1	GD50 on 2.5 m ceiling track, spring arm only, max. 57 kg load capacity, for 1 monitor	GR
GD5025Z00xx2ABZ1Z1	GD50 on 2.5 m ceiling track, spring arm only, max. 57 kg load capacity, for 2 monitors	GR
GD5025Z00xx2ACZ1Z1	GD50 on 2.5 m ceiling track, spring arm only, max. 57 kg load capacity, for 3 monitors	
GD5025Z00xx2ADZ1Z1	GD50 on 2.5 m ceiling track, spring arm only, max. 57 kg load capacity, for 4 monitors	
GD5040Z00xx1AAZ1Z1	GD50 on 4.0 m ceiling track, spring arm only, max. 45 kg load capacity, for 1 monitor	
GD5040Z00xx1ABZ1Z1	GD50 on 4.0 m ceiling track, spring arm only, max. 45 kg load capacity, for 2 monitors	
GD5040Z00xx1ACZ1Z1	GD50 on 4.0 m ceiling track, spring arm only, max. 45 kg load capacity, for 3 monitors	
GD5040Z00xx1ADZ1Z1	GD50 on 4.0 m ceiling track, spring arm only, max. 45 kg load capacity, for 4 monitors	
GD5040Z00xx2AAZ1Z1	GD50 on 4.0 m ceiling track, spring arm only, max. 57 kg load capacity, for 1 monitor	
GD5040Z00xx2ABZ1Z1	GD50 on 4.0 m ceiling track, spring arm only, max. 57 kg load capacity, for 2 monitors	
GD5040Z00xx2ACZ1Z1	GD50 on 4.0 m ceiling track, spring arm only, max. 57 kg load capacity, for 3 monitors	
GD5040Z00xx2ADZ1Z1	GD50 on 4.0 m ceiling track, spring arm only, max. 57 kg load capacity, for 4 monitors	



Ceiling mounting options

#### HZP03 GD60D032 GD60D022

GD60D032 GD60D022 GD60D012 Long suspended ceiling support suitable for GD50 stationary mounted systems (details see page 35) Medium suspended ceiling support suitable for GD50 stationary mounted systems (details see page 35)

Ceiling mounting plate suitable for GD50 stationary mounted systems (details see page 27)

Short suspended ceiling support suitable for GD50 stationary mounted systems (details see page 35)

### MONITOR SUSPENSION COMPATIBLE WITH THE PORTEGRA2 SYSTEM GD4210 and GD4220 Monitor support for one or two monitor(s). External cabling. Load capacity including cabling up to approx 15.0 kg GD4020 Monitor support for one monitor, with double-jointed hinge and adjustable GD4210 tilt to allow a wide range of different viewing angles. In the event of minor collisions, the monitor moves to the side. External cabling. Load capacity including GD4020 GD4220 cabling up to approx. 10.0 kg Article Number Description

GD4210 GD4210-L	Single monitor support* for one monitor up to 19", VESA adapter 75/100 mm Single monitor support* for one monitors up to 21"/24", VESA adapter 75/100 mm				
GD4210-XL	Single monitor support* for one monitor up to 27", VESA adapter 75/100 mm				
GD4220	Dual monitor support* for monitors up to 19", VESA adapter 100 mm				
GD4220-L	4220-L Dual monitor support* for monitors up to 21"/24", VESA adapter 100 mm				
GD4220-XL	Dual monitor support* for monitors up to 24"/26", VESA adapter 100 mm				
GD4020	Single monitor support* for one 15" to 17" displays, VESA adapter 100 mm				
	* Monitor support without extension / spring arm, cabling and monitor(s).				

#### PLEASE NOTE: A monitor data sheet, which includes housing outer dimensions, VESA format and positioning as well as weight without stand and with cable is required for correct selection of the suspension arm.

## MONITOR TROLLEY MD71



#### MD71 – Mobile Monitor Trolley

As a mobile system, the MD71 monitor trolley was developed for rooms where ceiling suspension is not possible.

- Maximum load capacity of 12.0 kg per VESA adapter (75/100 mm)
- Flexible mounting of up to three 19" - 27" monitors
- Internal cabling possible
- Adjustable handle
- (additional lower monitor protection)4 antistatic and free-moving
- castors with locking brake

The new base is as small as possible but still has the necessary stability. The cable mount on the stand column accommodates excess cable length and prevents unnecessary trip hazards.

Article Number	Description
MD711	Monitor trolley* with VESA adapter 75/100 mm for one monitor up to 32"
MD712	Monitor trolley* with two VESA adapters 75/100 mm for each monitor up to 27"
MD713	Monitor trolley* with three VESA adapters 75/100 mm for each monitor up to 27"
	* Monitor trolley MD71 without cabling and monitor(s).



MOBILE ACCESSO	DRY TROLLEY MD-69		
	1.1.1	MD-69 – Mobile Accessory Trolley	TS
	The start	The MD-69 serves as a mounting option for devices that can be attached to a 10 x 25 mm flat-profile rail, such as the control modules for a C-arm.	ОТ
-	P-	The trolley is movable in space, so that, for example, the distance between medical personnel and the radiation source can be maximised.	GD
	1	<ul> <li>Low space requirement with maximum tipping prevention</li> <li>Electroconductive castors (two with locking brake)</li> </ul>	LE
		<ul> <li>DIN (10 x 25 mm ) flat-profile rail for device mounting at approx. 810 mm in height (measured from the ground)</li> <li>Maximum load capacity: 8.5 kg</li> </ul>	HZ
10	0 0	Dimensions: 942 x 960 x 644 mm (H x W x D)	MD
MD-69			UT
Article Number	Description		WD
MD-69	Mobile accessory trolley* with rail, for at	taching control modules and other devices	-
	* Accessory trolley MD-69 without cabling and	d accessories	VH
	* Accessory trolley MD-69 without cabling and	d accessories	
	* Accessory trolley MD-69 without cabling and	d accessories	VH DGS
	* Accessory trolley MD-69 without cabling and	d accessories	DGS
MOBILE DETECTO	* Accessory trolley MD-69 without cabling and	d accessories	
MOBILE DETECTO		d accessories MDH130 – Mobile Detector Holder With Tilt Function	DGS
MOBILE DETECTO		<b>MDH130 – Mobile Detector Holder With Tilt Function</b> The mobile detector holder is suitable for thoracic, spinal,	DGS
MOBILE DETECTO		<b>MDH130 – Mobile Detector Holder With Tilt Function</b> The mobile detector holder is suitable for thoracic, spinal, pelvic, cranial and abdominal mounting. The entire trunk	DGS
MOBILE DETECTO		<b>MDH130 – Mobile Detector Holder With Tilt Function</b> The mobile detector holder is suitable for thoracic, spinal,	DGS
		MDH130 – Mobile Detector Holder With Tilt Function         The mobile detector holder is suitable for thoracic, spinal,         pelvic, cranial and abdominal mounting. The entire trunk         of the body can be covered given the large adjustment area.         The stands are ideal for hospitals and surgeries.         Low space requirement with high stability	DGS
		MDH130 – Mobile Detector Holder With Tilt Function         The mobile detector holder is suitable for thoracic, spinal,         pelvic, cranial and abdominal mounting. The entire trunk         of the body can be covered given the large adjustment area.         The stands are ideal for hospitals and surgeries.         Low space requirement with high stability         Height adjustment: 30–1300 mm (distance – detector bottom	DGS
		MDH130 – Mobile Detector Holder With Tilt Function         The mobile detector holder is suitable for thoracic, spinal,         pelvic, cranial and abdominal mounting. The entire trunk         of the body can be covered given the large adjustment area.         The stands are ideal for hospitals and surgeries.         Low space requirement with high stability	DGS
		<ul> <li>MDH130 - Mobile Detector Holder With Tilt Function</li> <li>The mobile detector holder is suitable for thoracic, spinal, pelvic, cranial and abdominal mounting. The entire trunk of the body can be covered given the large adjustment area. The stands are ideal for hospitals and surgeries.</li> <li>Low space requirement with high stability</li> <li>Height adjustment: 30–1300 mm (distance – detector bottom edge to floor)</li> <li>Electroconductive castors (two with locking brakes)</li> <li>Tilt: 0 - 90°, in 15° steps</li> </ul>	DGS
		<ul> <li>MDH130 - Mobile Detector Holder With Tilt Function</li> <li>The mobile detector holder is suitable for thoracic, spinal, pelvic, cranial and abdominal mounting. The entire trunk of the body can be covered given the large adjustment area. The stands are ideal for hospitals and surgeries.</li> <li>Low space requirement with high stability</li> <li>Height adjustment: 30–1300 mm (distance – detector bottom edge to floor)</li> <li>Electroconductive castors (two with locking brakes)</li> <li>Tilt: 0 - 90°, in 15° steps</li> <li>Suitable for flat detectors of different dimensions: 430 - 530 mm</li> </ul>	DGS
MOBILE DETECTO		<ul> <li>MDH130 - Mobile Detector Holder With Tilt Function</li> <li>The mobile detector holder is suitable for thoracic, spinal, pelvic, cranial and abdominal mounting. The entire trunk of the body can be covered given the large adjustment area. The stands are ideal for hospitals and surgeries.</li> <li>Low space requirement with high stability</li> <li>Height adjustment: 30–1300 mm (distance – detector bottom edge to floor)</li> <li>Electroconductive castors (two with locking brakes)</li> <li>Tilt: 0 - 90°, in 15° steps</li> </ul>	DGS
MOBILE DETECTO		<ul> <li>MDH130 – Mobile Detector Holder With Tilt Function</li> <li>The mobile detector holder is suitable for thoracic, spinal, pelvic, cranial and abdominal mounting. The entire trunk of the body can be covered given the large adjustment area. The stands are ideal for hospitals and surgeries.</li> <li>Low space requirement with high stability</li> <li>Height adjustment: 30–1300 mm (distance – detector bottom edge to floor)</li> <li>Electroconductive castors (two with locking brakes)</li> <li>Tilt: 0 - 90°, in 15° steps</li> <li>Suitable for flat detectors of different dimensions: 430 - 530 mm</li> <li>Maximum load capacity: 8.5 kg</li> </ul>	DGS
		<ul> <li>MDH130 – Mobile Detector Holder With Tilt Function</li> <li>The mobile detector holder is suitable for thoracic, spinal, pelvic, cranial and abdominal mounting. The entire trunk of the body can be covered given the large adjustment area. The stands are ideal for hospitals and surgeries.</li> <li>Low space requirement with high stability</li> <li>Height adjustment: 30–1300 mm (distance – detector bottom edge to floor)</li> <li>Electroconductive castors (two with locking brakes)</li> <li>Tilt: 0 - 90°, in 15° steps</li> <li>Suitable for flat detectors of different dimensions: 430 - 530 mm</li> <li>Maximum load capacity: 8.5 kg</li> </ul>	DGS

Article Number

MDH130

Mobile detector holder

Description

# Safe & Comfortable LOWER BODY SCATTERED RADIATION PROTECTION

Lower body protection systems are an integral part of every radiation protection concept for interventional radiology and surgical rooms. They reduce secondary radiation substantially. Interventional radiology presents a classic situation where optimal protection is needed, requiring the combination of ceiling-suspended radiation protection and lower body protection with an upper shield. The lower body protection panels absorb radiation from below the table and shield the lower extremities and genital area of the examiner.

#### Advantages of MAVIG Lower Body Protection Systems

- Easy to remove attachments for easy patient transfers
- Individual soft lead rubber panels for better movement of the C-arm, greater examiner comfort and easier part replacement
- Angled attachments for excellent patient access and protection from secondary radiation
- Inexpensive replacement The systems are made up of individual parts that can be replaced separately
- Stainless steel metal components for a long life
- Universal adapter to fit all industry table rail sizes or a fitted solution for specific rail dimensions such as GE (7.7 x 25 mm), Toshiba/Canon (9 x 25 mm) and Philips/Siemens (10 x 25 mm)

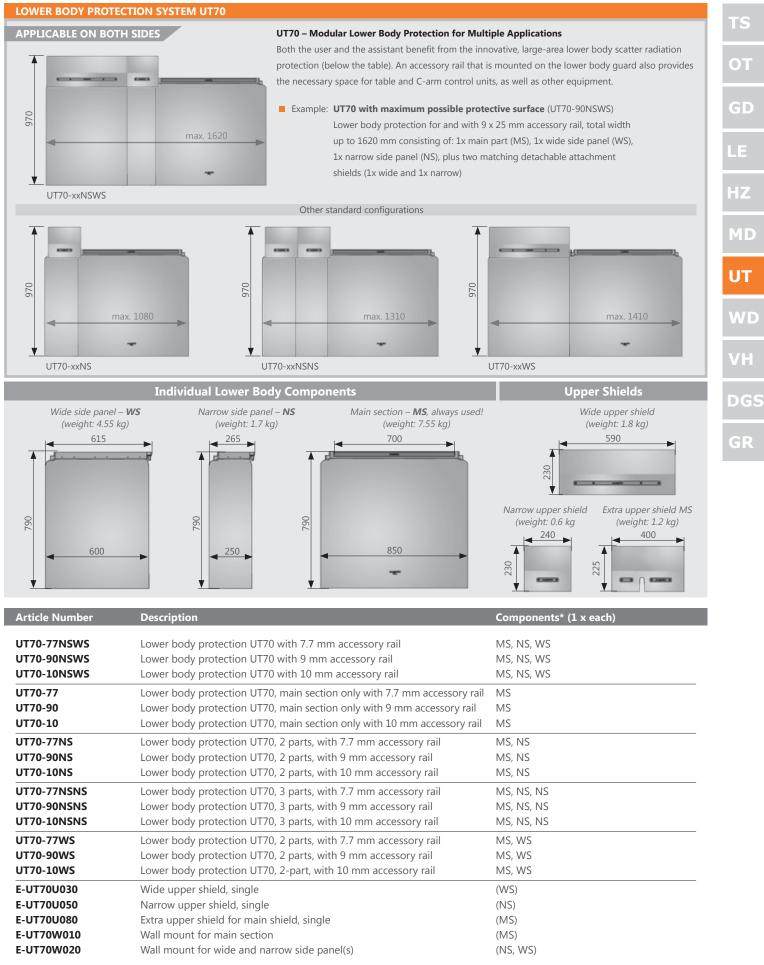


# UT70: Modular Lower Body Protection For Multiple Applications Largest Possible Flexibility – Maximum Protection

 Lower body scatter radiation protection (below the table) with a lead equivalent of Pb 0.50 mm for all components/panels Main section (MS) can be individually combined with side panels and attachments, up to 1620 mm total width Available for the following table rail profiles: 7.7 x 25 mm (GE), 9 x 25 mm (Toshiba/Canon) and 10 x 25 mm (Philips/Siemens) -> Make sure that the minimum length of the table rail is 600 mm for the correct mounting of the UT70. Additional front accessory rail on the main section, matching the profile of the table rail Optional: wall mount for safe storage Extra upper shield MS (optional) MARC Marico Maximum 1620 mm MARC MARC MANC Wall mount for main part (optional)

> Wall mount for side panels (optional)





\* The side panel components are always supplied with a suitable upper shield.

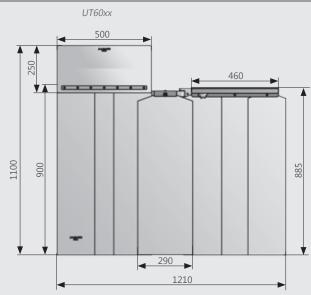
### LOWER BODY PROTECTION SYSTEM UT603X



#### UT6030 / UT6031 / UT6032 - Lower Body Protection System

The lower body protection system has a stable construction, rounded edges for low injury risks and a significantly larger protection zone against X-ray radiation scattering for the examiner and the assistant. Flexible, overlapping panels are more comfortable for the examiner and allow undisturbed movement of the C-arm. The pivoting panels adjust to a **possible tilt of the table of up to 15°**.

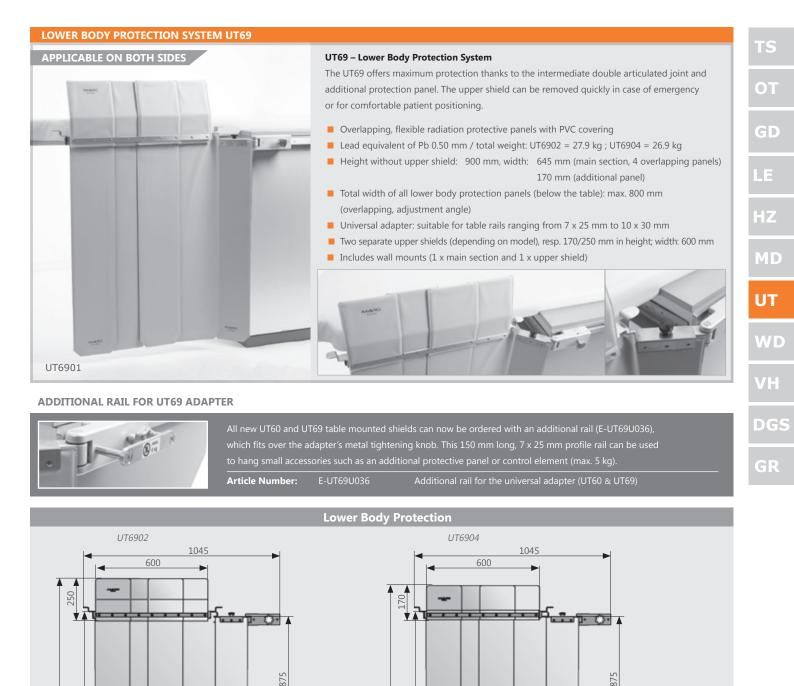
- Double-jointed adapter with 290 mm wide additional panel for flexible positioning
- Upper table scatter radiation attachment shield for the 500 mm wide lower part
- Optimised surfaces for thorough and time-saving hygiene
- Lead equivalent of Pb 0.50 mm for each protection component
- Suitable for table rails with profiles from 7 x 25 mm to 10 x 30 mm
- Additional 460 mm long accessory rail (UT6030: 7.7 x 25 mm, UT6031: 9 x 25 mm or UT6032: 10 x 25 mm), e.g. for mounting control elements up to a maximum of 15.0 kg
- Dimensions of UT60xx: Height with upper shield: 1,100 mm (without upper shield 900 mm)
  - Main section 885 x 540 mm (H x W; three overlapping panels)
- Total weight: 21.7 kg (with upper shield)
- Including wall mountings (1x for 500 mm wide lower part, 1x for upper shield)



### Lower Body Protection (below the table)

Article Number	Description
UT6030	Lower body protection model 6030 with 460 mm accessory rail (GE, profile: 7.7 x 25 mm)
UT6031	Lower body protection model 6031 with 460 mm accessory rail (Toshiba/Canon, profile: 9 x 25 mm)
UT6032	Lower body protection model 6032 with 460 mm accessory rail (Philips/Siemens, profile: 10 x 25 mm)
UT6001-66	Lower body protection model for China with 460 mm accessory rail (profile: 7.7 x 25 mm)





 800
 800

 Article Number
 Description

 UT6901
 Lower body protection model 6269, two matching, removable upper shields (170 + 250 mm)

 UT6902
 Lower body protection model 6269, one matching, removable upper shield (250 mm)

 UT6904
 Lower body protection model 6269, one matching, removable upper shield (170 mm)

L035

#### LOWER BODY PROTECTION SYSTEM UT6001

## APPLICABLE ON BOTH SIDES



#### UT6001 – Lower Body Protection System

The UT6001 is MAVIG's table-mounted radiation shield with freely suspended panels for tilting tables **up to 15°**. The double-jointed adapter for the table rail enables the user to have a position very close to the table. The UT6001 has been designed so that it can be placed on either side of the table, thus permitting more versatile application possibilities.

The lower body protection system has been equipped with the universal adapter from MAVIG and therefore fits all table rails with profiles from 7 x 25 mm to  $10 \times 30$  mm.

- Overlapping, flexible radiation protection panels with PVC covering
- Can be mounted on both sides of the table (mirror image)
- Lead equivalent of Pb 0.50 mm
- Dimensions of the UT6001: Main section 900 x 500 mm (H x W; three overlapping panels) Upper shield 250 x 500 mm (H x W) Additional panel 290 mm (W)
   Total weight: 16.5 kg
- Includes wall mounts (1x for main section and 1x upper shield)

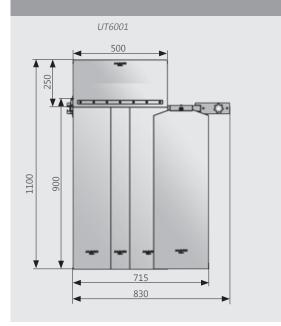
#### ADDITIONAL RAIL FOR UT6001 ADAPTER



All new UT60 and UT69 table mounted shields can now be ordered with an additional rail (E-UT69U036), which fits over the adapter's metal tightening knob. This 150 mm long, 7 x 25 mm profile rail can be used to hang small accessories such as an additional protective panel or control element (max. 5 kg).

 Article Number:
 E-UT69U036

 Additional rail for the universal adapter (UT60 & UT69)



#### Lower Body Protection

#### Article Number


Description

#### UT6001

Lower body protection with universal adapter, suitable for accessory rails from 7 x 25 mm to 10 x 30 mm




UT30	<ul> <li><b>UT30 - Individual, Modular Lower Body Protection System</b></li> <li>The UT30 fills a gap in radiation protection for surgical tables. The uniform panels can be combined and strategically placed to meet different applications and protection needs. The lightweight panels are especially suitable for surgical tables with height adjustable segments.</li> <li>Lead equivalent of Pb 0.50 mm</li> <li>Length/weight of protection panel: 600 mm / 1.55 kg, 750 mm / 1.75 kg and 900 mm / 1.95 kg</li> <li>Width of a single panel: 290 mm (overlap of at least 20 mm recommended)</li> <li>Suitable for flat section panels ranging from 7 x 25 mm to 10 x 30 mm</li> <li>Panels should be placed to create an overlapping effect</li> </ul>	TS OT GD LE HZ
Article Number	Description	
UT3060SET	The basic set contains 3 panels, each 600 x 290 mm (L x W), Pb 0.50 mm	MD
UT3075SET UT3090SET	The basic set contains 3 panels, each 750 x 290 mm (L x W), Pb 0.50 mm The basic set contains 3 panels, each 900 x 290 mm (L x W), Pb 0.50 mm	UT
UT3060SL	Single panel, 600 x 290 mm (L x W) for adding to and extending a set, Pb 0.50 mm	
UT3075SL UT3090SL	Single panel, 750 x 290 mm (L x W), for adding to and extending a set, Pb 0.50 mm Single panel, 900 x 290 mm (L x W), for adding to and extending a set, Pb 0.50 mm	WD
		VH
LOWER BODY PRO	DTECTIVE PANELS UT58-99	DGS
1	LITER 99 - Lower Rody Protection System	



UT58-99

**RADIATION PROTECTIVE PANELS UT30** 

Lower body protection table cover support sheet consists of 1 to x panels of the desired length, each panel width 211 mm, Pb 0.50 mm



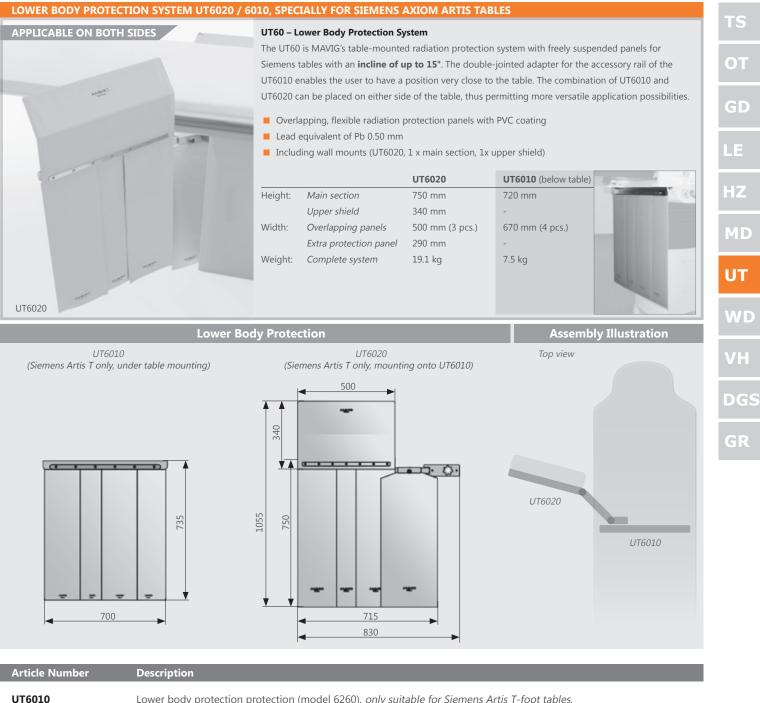
### Article Number Description

UT5001-SI

.

Lower body protection model, for adaptation to Siemens Artis-zee multi-purpose tables by means of a special frame construction, one wide side panel (below the table) and one wide front panel each, including matching add-on attachment shields (1x front, 4x side)





Lower body protection protection (model 6260), <u>only</u> suitable for Siemens Artis T-foot tables, with accessory rail (10 x 25 mm) for adaptation of the UT6020 (either side of the table possible) Lower body protection system (model 6260), <u>only</u> for mounting onto the UT6010 accessory rail (10 x 25 mm)

UT6020

# **MOBILE RADIATION PROTECTION** Mobile Shields For Flexible Use

To ensure that radiation protection shields do not become a disturbance factor in a room, the objectives must be set high as early as the design and development stage. All requirements in the workplace must be taken into account, combining the needs of personnel, process methodology and equipment.

MAVIG produces mobile shields from the most modern protective material in a variety of options, individually tailored to your wishes.

With the exception of models WD258, all of our mobile shields are fitted with special wheels to reduce electrostatic charges.



#### **MOBILE RADIATION PROTECTIVE SHIELD WD261**



The body-contoured, individually height-adjustable, mobile radiation protective shield provides mobile X-ray protection in any location where radiation protection is currently absent or lacks flexibility, leaving your safety at risk and disrupting your work routine.

- Free-moving and effortless height adjustment to fit individual needs
- Anatomically formed for a close body fit
- Easy and comfortable control pedal use
- Electrically conductive wheels with brakes (back) and cable guards (front)
- Durable and easy to clean outer material: MAVIG ComforTex® HPMF

Dimensions: Lead equivalent: Curtain material: Height: 1060 - 1360 mm / 910 - 1210 mm (short version) Width: 635 mm / Depth: 562 mm Pb 0.50 mm ComforTex<sup>®</sup> HPMF, dual colour design mandarin/titan

Article Number	Description
WD26105	Mobile radiation protective shield, Pb 0.50 mm, height 1060 - 1360 mm Includes box with 20 sterile disposable covers (STEA-WD261)
WD26105-S	Short version of the mobile radiation protective shield, Pb 0.50 mm, height 910 - 1210 mm Includes box with 20 sterile disposable covers (STEA-WD261)
STEA-WD261	20 sterile disposable covers for radiation protection shield WD261 (both models)



Height easy to adjust: 115–188 cm	MD2572	Upper and lower body radiation protection are combined into one mobile system. The upper part of the WD257 consists of a transparent lead acrylic pane with a Pb value of 0.50 mm and a width of 700 mm. The lower part consists of a stable steel-plated body (painted in RAL 9002, grey-white) and offers radiation protection with a Pb value of 1.00 mm over an area of 780 x 950 mm (W x H). Thanks to the spring support below, the protection pane can be smoothly and continuously adjusted in height from 1150 mm (min. wall height) to 1880 mm (max. protection height) and can be almost completely retracted into the steel-plated body. The WD2572 model also has an accessory rail for equipment up to 4.0 kg.	TS OT GD LE HZ MD
Article Number	Description		
WD2571	Mobile radiation protective shield with steel body Height-adjustable lead acrylic pane (Pb 0.50 mm),	base (Pb 1.00 mm), width: 780 mm, height: 1040 mm	WD
WD25720	Mobile radiation protective shield, comparable with	n WD2571, but with additional rail (profile 7.7 x 25 mm)	VH
WD25721		n WD2571, but with additional rail (profile 9 x 25 mm)	
WD25722	for accessories with a maximum total weight of 4.0 Mobile radiation protection shield, comparable with	) kg h WD2571, but with additional rail (profile 10 x 25 mm)	DGS
	for accessories with a maximum total weight of 4.0	0 kg	GR
MOBILE RADIATION P	PROTECTIVE SHIELDS WD302 AND WD304		_
		<ul> <li>Mobile radiation protective shields WD302 and WD304 with height-adjustable pane, so that they can be easily placed over the patient's body by way of the cut-out section. Secondary radiation emitted from the patient's body can thus always be effectively shielded.</li> <li>Dimensions mobile shield (Pb 1.00 mm), including castors: Width 780 mm, height 780 mm</li> <li>Acrylic shield (Pb 0.50 mm): width: 700/1,100 mm,</li> <li>Lateral edge reinforcement for increased safety</li> <li>Total shield height: 1430 to 1900 mm</li> <li>WD3041 with additional panel protection (Pb 0.50 mm): width 500 mm, height 640 mm</li> </ul>	
WD3021	WD3041		
Article Number	Description		

MOBILE RADIATION PROTECTIVE SHIELD WD257

	Beschption
WD3021	Mobile radiation protective shield with steel body (Pb 1.00 mm), width: 780 mm, height: 780 mm Height adjustable lead acrylic shield with contoured cut-out (Pb 0.50 mm), width: 700/1,100 mm, overall height: 1430 - 1900 mm
WD3041	Mobile radiation protective shield, comparable with W3021, but with lateral lower body protection consisting of overlapping protection panels (Pb 0.50 mm), width: 500 mm
E-WD304B02	Side panel upgrade kit, extra WD3021 lower protection panels that can be mounted to the WD3041

#### **MOBILE RADIATION PROTECTIVE SHIELD WD204**



Description

#### WD204 – Mobile Radiation Protective Screen

People working in environments exposed to radiation must be adequately protected. The mobile protection screen WD204 combines upper and lower body protection in one product.

The mobile protection screen WD204, available in different widths, consists of an upper part with transparent lead glass and a lower protective part. MAVIG offers the mobile protection screen WD204 with a lead equivalent of Pb 0.50 mm or Pb 2.00 mm. The window has always a lead equivalent value of Pb 2.00 mm.

Article Number

WD204-0507	Mobile protection screen in lightweight aluminium construction, with a lead glass window - vision area: 460 x 360 mm (H x W), Pb 0.50 mm, shield size: 1940 x 700 mm (H x W), total height: 1950 mm
WD204-0508	Protection screen, comparable with WD204-0507, but width: 800 mm
WD204-0509	Protection screen, comparable with WD204-0507, but width: 900 mm, lead glass window 460 x 460 mm (H x W)
WD204-0510	Protection screen, comparable with WD204-0507, but width: 1000 mm, lead glass window 460 x 460 mm (H x W)
WD204-0511	Protection screen, comparable with WD204-0507, but width: 1100 mm, lead glass window 460 x 460 mm (H x W)
WD204-0512	Protection screen, comparable with WD204-0507, but width: 1200 mm, lead glass window 460 x 560 mm (H x W)
WD204-0513	Protection screen, comparable with WD204-0507, but width: 1300 mm, lead glass window 460 x 560 mm (H x W)
WD204-0514	Protection screen, comparable with WD204-0507, but width: 1400 mm, lead glass window 460 x 560 mm (H x W)
WD204-0515	Protection screen, comparable with WD204-0507, but width: 1500 mm, lead glass window 460 x 560 mm (H x W)
WD204-0516	Protection screen, comparable with WD204-0507, but width: 1600 mm, lead glass window 460 x 560 mm (H x W)
-	
WD204-2007	Protection screen, comparable with WD204-0507, but lead equivalent of Pb 2.00 mm
WD204-2007 WD204-2008	Protection screen, comparable with WD204-0507, but lead equivalent of Pb 2.00 mm Protection screen, comparable with WD204-0508, but lead equivalent of Pb 2.00 mm
WD204-2008	Protection screen, comparable with WD204-0508, but lead equivalent of Pb 2.00 mm
WD204-2008 WD204-2009	Protection screen, comparable with WD204-0508, but lead equivalent of Pb 2.00 mm Protection screen, comparable with WD204-0509, but lead equivalent of Pb 2.00 mm
WD204-2008 WD204-2009 WD204-2010	Protection screen, comparable with WD204-0508, but lead equivalent of Pb 2.00 mm Protection screen, comparable with WD204-0509, but lead equivalent of Pb 2.00 mm Protection screen, comparable with WD204-0510, but lead equivalent of Pb 2.00 mm
WD204-2008 WD204-2009 WD204-2010 WD204-2011	Protection screen, comparable with WD204-0508, but lead equivalent of Pb 2.00 mm Protection screen, comparable with WD204-0509, but lead equivalent of Pb 2.00 mm Protection screen, comparable with WD204-0510, but lead equivalent of Pb 2.00 mm Protection screen, comparable with WD204-0511, but lead equivalent of Pb 2.00 mm
WD204-2008 WD204-2009 WD204-2010 WD204-2011 WD204-2012	Protection screen, comparable with WD204-0508, but lead equivalent of Pb 2.00 mm Protection screen, comparable with WD204-0509, but lead equivalent of Pb 2.00 mm Protection screen, comparable with WD204-0510, but lead equivalent of Pb 2.00 mm Protection screen, comparable with WD204-0511, but lead equivalent of Pb 2.00 mm Protection screen, comparable with WD204-0512, but lead equivalent of Pb 2.00 mm
WD204-2008 WD204-2009 WD204-2010 WD204-2011 WD204-2012 WD204-2013	Protection screen, comparable with WD204-0508, but lead equivalent of Pb 2.00 mm Protection screen, comparable with WD204-0509, but lead equivalent of Pb 2.00 mm Protection screen, comparable with WD204-0510, but lead equivalent of Pb 2.00 mm Protection screen, comparable with WD204-0511, but lead equivalent of Pb 2.00 mm Protection screen, comparable with WD204-0512, but lead equivalent of Pb 2.00 mm Protection screen, comparable with WD204-0512, but lead equivalent of Pb 2.00 mm Protection screen, comparable with WD204-0513, but lead equivalent of Pb 2.00 mm

NOTE:

This model is also available with a higher lead equivalent value up to Pb 10.00 mm maximum (e.g. for applications in nuclear medicine). Prices and further information on request.



ΟΤ

18

ΗZ

MD

UT

WD

DGS

MOBILE RADIATION PROTECTIVE SHIELD WD504

#### WD504 – Large Lead Glass Screen

The WD504, available in different widths, with the large lead glass screen provides maximum protection with a clear view for personnel.

Adapted to your needs, MAVIG offers the mobile protection screen WD504 in two different lead equivalents, Pb 0.50 mm or Pb 2.00 mm. The window has always a lead equivalent value of Pb 2.00 mm.

١.	٨	1			C	1
V	1		L	5	1	12

Article Number	Description
WD504-0507	Mobile protection screen in lightweight aluminium construction, with lead glass window - vision area: 785 x 580 mm (H x W), Pb 0.50 mm, shield size: 1928 x 724 mm (H x W), total height: 1,950 mm
WD504-0508	Protection screen, comparable with WD504-0507, but width: 824 mm, lead glass window 785 x 680 mm (H x W)
WD504-0509	Protection screen, comparable with WD504-0507, but width: 924 mm, lead glass window 785 x 780 mm (H x W)
WD504-0510	Protection screen, comparable with WD504-0507, but width: 1024 mm, lead glass window 785 x 880 mm (H x W)
WD504-0511	Protection screen, comparable with WD504-0507, but width: 1124 mm, lead glass window 785 x 980 mm (H x W)
WD504-0512	Protection screen, comparable with WD504-0507, but width: 1224 mm, lead glass window 785 x 1080 mm (H x W)
WD504-0513	Protection screen, comparable with WD504-0507, but width: 1324 mm, lead glass window 785 x 1180 mm (H x W)
WD504-0514	Protection screen, comparable with WD504-0507, but width: 1424 mm, lead glass window 785 x 1280 mm (H x W)
WD504-0515	Protection screen, comparable with WD504-0507, but width: 1524 mm, lead glass window 785 x 1380 mm (H x W)
WD504-0516	Protection screen, comparable with WD504-0507, but width: 1624 mm, lead glass window 785 x 1480 mm (H x W)
WD504-2007	Protection screen, comparable with WD504-0507, but lead equivalent of Pb 2.00 mm
WD504-2008	Protection screen, comparable with WD504-0508, but lead equivalent of Pb 2.00 mm
WD504-2009	Protection screen, comparable with WD504-0509, but lead equivalent of Pb 2.00 mm
WD504-2010	Protection screen, comparable with WD504-0510, but lead equivalent of Pb 2.00 mm
WD504-2011	Protection screen, comparable with WD504-0511, but lead equivalent of Pb 2.00 mm
WD504-2012	Protection screen, comparable with WD504-0512, but lead equivalent of Pb 2.00 mm
WD504-2013	Protection screen, comparable with WD504-0513, but lead equivalent of Pb 2.00 mm
WD504-2014	Protection screen, comparable with WD504-0514, but lead equivalent of Pb 2.00 mm
WD504-2015	Protection screen, comparable with WD504-0515, but lead equivalent of Pb 2.00 mm
WD504-2016	Protection screen, comparable with WD504-0516, but lead equivalent of Pb 2.00 mm

#### MOBILE RADIATION PROTECTIVE SCREENS WD300, WD306



#### WD300 – Ideal For Special Applications In Interventional Radiology

The slightly curved lead acrylic screen has more to offer than just its impressive distortion-free view. The shield stays close to body and has two cut out access points.. This means that the free-moving screen can simply be moved along with the body. The openings can be easily covered with the supplied radiation protection panels, thereby creating a screen with solid radiation protection.

#### WD306 – Large Area, Maximum X-Ray Protection

The generous lead-acrylic pane provides unobstructed visibility for personnel.

In addition to sturdy guide handles for transport (even between different rooms in the clinic) low-friction, free-moving, electroconductive castors make for easy and safe handling.

#### Article Number Description

WD300	Curved lead-acrylic protection screen with side arm openings, Pb 0.50 mm, 1785 x 600 mm (W x H), total height*: 1900 mm, width including protruding base: 820 mm
WD306/0.5/1000	Mobile protection screen, Pb 0.50 mm, height: 1,870 mm, width: 1000 mm
	Overall height*: 1970 mm, base: 1370 x 665 mm (W x D)
WD306/0.5/1300	Mobile protection screen, Pb 0.50 mm, height: 1870 mm, width: 1300 mm
	Overall height*: 1970 mm, base: 1670 x 665 mm (W x D)
WD306/1.0/1000	Mobile protection screen, Pb 1.00 mm, height: 1870 mm, width: 1000 mm
	Overall height*: 1970 mm, base: 1370 x 665 mm (W x D)
WD306/1.0/1300	Mobile protection screen, Pb 1.00 mm, height: 1870 mm, width: 1300 mm
	Overall height*: 1970 mm, base: 1670 x 665 mm (W x D)

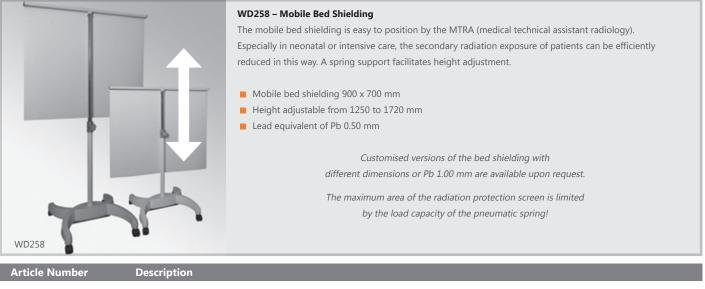
\* All overall heights specified include the electroconductive casters/wheels.



-	The second se	WD260 – Lower Body Protection Shield
		This lower body mobile shield is a great solution
		for situations when a standard table mounted
Contraction of the local division of the loc		system cannot achieve the protection needed,
		or for tables that lack accessory rails.
		Simply roll the WD260 into position and lock it in place.
		<ul> <li>Overlapping, flexible radiation protection panels</li> </ul>
1		with PVC coating
		Lead equivalent of Pb 0.50 mm
		Height: 1000 mm
		Widths: 600 mm (medium main protection) and
		2x 200 mm (per angled side protection)
		or 1200 mm (straight version)
		Two separate removable upper shields with 170 mm
		or 250 mm height available
	B	Electroconductive casters/wheels
1		for easy manoeuvrability
	WD2C0 (the initial frame frame high)	
	WD260 (straight version, fig. w/o upper shield)	
lumber D	Description	
	Nobile lower body protective shield (Pb 0.50 mm) with two rem	
	neights: 250 mm and 170 mm), a 600 x 1000 mm middle section ngled sections each side	on and 200 x 1000 mm
<b>100/120/E</b> N	Nobile lower body protection shield (Pb 0.50 mm) with two ren	movable upper shields

(heights: 250 mm and 170 mm), but in a straight version with a total width (radiation protection) of 1200 mm at 1000 mm height

### RADIATION PROTECTIVE BED SHIELDING WD258



WD258

Mobile bed shielding 900 x 700 mm (W x H), height adjustable from 1250 to 1720 mm, Pb 0.50 mm

# **PROTECTION WINDOWS** Both Large And Small



Working with innovative, sensitive materials such as lead acrylic or lead glass is our speciality. We have decades of experience and know-how in the production of radiation protection glass as well as specialised solutions.

We bring together spatial requirements, radiation protection and technical safety for you – all under one roof.

Our expertise in this area is at your service.

We supply modern and functional radiation protection windows, that meet the requirements for use in medical rooms through their modular design. Among the MAVIG radiation protection windows offered below, solutions can be found for all types of construction projects, ensuring simple and easy installation. Extensive preparation and complicated construction can be avoided. MAVIG windows are designed according to a modular concept and can be easily retrofitted at a later date with optional accessories such as blind frames, depending on the requirements of the workplace design. We offer our clients decades of experience in manufacturing radiation protection glass and look forward to your requests. Our product is designed to meet all the workplace requirements in medical radiation applications, including the fundamental aspect of a stable and fracture-proof installation of highly sensitive lead glass, to ensure that the required radiation protection is correct and flawless.



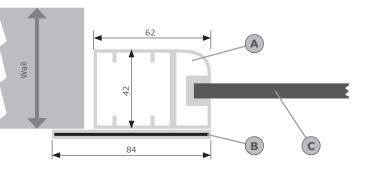


#### Window Model DGS 90

Two-piece, leaded aluminum window\* for an installation in concrete, brick, plasterboard (BA13) or wooden inner walls.

Metal frame **(A)** made of aluminum (profile W x D: 62 x 42 mm) plus an outer cover frame **(B)** with inner layer of X-ray protective material in the (lead equivalent value of Pb 2.00 mm, profile W x D: 84 x 5 mm).

The window has a RAL 9003 colour finish (signal white) and includes a X-ray protective lead glass pane **(C)** of highest quality available with a lead equivalent value of Pb 2.00 mm (other lead equivalent values up to max. Pb 4.00 mm upon request).



BC

TS OT GD LE HZ MD UT WD VH DGS

DGS 90 - Detail View/Cutout

Detail View / Cutout, see technical illustration

<b>Metal Frame</b> (nominal size, H x W)	for Wall Openings of $(H \times W)$	with Lead Glass (H × W)	Pb Value	Aperture (H × W)
700 x 900 mm	710 x 910 mm	600 x 800 mm	2.00 mm	576 x 776 mm
900 x 1100 mm	910 x 1110 mm	800 x 1000 mm	2.00 mm	776 x 976 mm
900 x 1300 mm	910 x 1310 mm	800 x 1200 mm	2.00 mm	776 x 1176 mm
1100 x 1300 mm	1110 x 1310 mm	1000 x 1200 mm	2.00 mm	976 x 1176 mm
1100 x 1500 mm	1110 x 1510 mm	1000 x 1400 mm	2.00 mm	976 x 1376 mm
1100 x 1700 mm	1110 x 1710 mm	1000 x 1600 mm	2.00 mm	976 x 1576 mm
1100 x 1900 mm	1110 x 1910 mm	1000 x 1800 mm	2.00 mm	976 x 1776 mm
1100 x 2100 mm	1110 x 2110 mm	1000 x 2000 mm	2.00 mm	976 x 1976 mm

Special window sizes / other lead equivalent values up to max. Pb 4.00 mm upon request.

### **RADIATION PROTECTIVE LEAD GLASS**

#### Lead Glass for Radiation Protection

High-quality, radiation protection lead glass (Pb 1.0 - 3.0 mm), in accordance with IEC 61331-2:2014. The Pb values have been measured at 150 kV. Both glass surfaces are ground and polished. The edges of the lead glass are deburred (scrubbed).

Radiation protection lead glass (Pb 0.5 mm) only for mammography and analytic devices. The Pb values have been measured at 120 kV. Non-standard sizes, cuts and other lead equivalents available upon request.

Format (mm)	<b>Pb 0.5</b> Art. No.	<b>Pb 1.0</b> Art. No.	<b>Pb 1.5</b> Art. No.	<b>Pb 2.0</b> Art. No.	<b>Pb 2.5</b> Art. No.	<b>Pb 3.0</b> Art. No.
400 x 300	GR8405/4030	GR8410/4030	GR8415/4030	GR8420/4030	GR8425/4030	GR8430/4030
400 x 400	GR8405/4040	GR8410/4040	GR8415/4040	GR8420/4040	GR8425/4040	GR8430/4040
500 x 400	GR8405/5040	GR8410/5040	GR8415/5040	GR8420/5040	GR8425/5040	GR8430/5040
600 x 400	GR8405/6040	GR8410/6040	GR8415/6040	GR8420/6040	GR8425/6040	GR8430/6040
700 x 500	GR8405/7050	GR8410/7050	GR8415/7050	GR8420/7050	GR8425/7050	GR8430/7050
800 x 600	GR8405/8060	GR8410/8060	GR8415/8060	GR8420/8060	GR8425/8060	GR8430/8060
1000 x 800	GR8405/10080	-	GR8415/10080	GR8420/10080	GR8425/10080	GR8430/10080
1200 x 800	GR8405/12080	-	GR8415/12080	GR8420/12080	GR8425/12080	GR8430/12080
1200 × 1000	GR8405/120100	_	-	GR8420/120100	GR8425/120100	GR8430/120100
2000 x 1000	GR8405/200100	_	-	GR8420/200100	GR8425/200100	GR8430/200100
Thickness (mm)	5.75 - 6.25	5.2 - 5.8	5.0 - 7.0	7.0 - 9.0	8.5 - 10.5	10.0 - 12.0
Weight (kg/m²)	20	28	35	45	53	61

#### MOUNTING KITS FOR GLASS PANES



Mounting kits for installing lead glass panes in doors or wall apertures.

#### Each mounting kit includes the following parts:

- Four plastic holders in grey (GR844) or black (GR845)
- Four round head wood screws M5x40 DIN96
- Four dowels for wood screws
- Four flat head screws M5 x 16 VA DIN85 (GR844), resp. M5x26 (GR845)

Article Number	Description
GR844	Mounting parts for glass panes up to Pb 1.5 mm and maximum 8.5 mm thickness, 4 pieces per set
GR845	Mounting parts for glass panes with a Pb 2.0 mm to Pb 3.5 mm and maximum thickness 8.5 mm to 12.0 mm, 4 pieces per set

# **PROTECTION CURTAINS** Leading Technology Is Embodied In The Detail



Guaranteed safety in radiation protection and constant precision of our systems in daily operation is a matter of course for us.

This product promise is backed by the worldwide mechanical components exclusively used for MAVIG radiation protection curtains. Thanks to our development and construction, the high weights of the curtain and the special requirements for radiation protection are implemented in an optimal manner.

At MAVIG we have an experienced team, that is extremely knowledgeable when it comes to radiation protection equipment, system technology and interior design. Our consultants are quick to pick out the best solutions. Our flawless radiation protection planning, good optics and functional system design give you the perfect result you want.

#### Please provide the following information when ordering:

- Curtain dimensions (total dimensions including rail x complete width / rail length)
- Curtain for ceiling or wall mounting
- Installation inside or outside a window alcove
- If inside the window alcove: alcove height and width
- Distance between wall and window / alcove wall (on the right and left side)
- Height and width of the window (including frame)
- Distance from upper edge of window to ceiling / upper edge of alcove
- Distance from lower edge of window to floor / lower edge of alcove
- Pb value (in mm) of the protection curtain
- Placement of the protection panels: on the right or left side
- Position of the control unit: on the right or left side

The form for a suitable quotation for the curtain VH194NV is available on request.



#### **Article Number**

VH194NV	Rail-guided radiation protection curtain. The 127 mm wide individual radiation protection panels made of natural lead rubber have an easy to clean outer PU coating. Available Pb values: 0.50 mm, 1.00 mm, 1.50 mm, or 2.00 mm
VH691	Rail-guided radiation protection curtain. The 60.0 cm or 90.0 cm wide radiation protection panels made from multilayer lead-rubber material are protected by a ComforTex HPMF external coating. Available Pb values: 0.50 mm or 1.00 mm



#### MAVIG GmbH Headquarters

PO Box 82 03 62 81803 Munich Germany

Stahlgruberring 5 81829 Munich Germany

 Phone
 +49 (0) 89 420 96 0

 Fax
 +49 (0) 89 420 96 200

 e-Mail
 info@mavig.com

#### **WORLDWIDE MAVIG OFFICES**

#### Nordic & Baltic Countries MAVIG Nordic

Stockholm Sweden

Phone +46 (0) 722 25 25 68 e-Mail larsson@mavig.com

#### Benelux, GB, Ireland MAVIG B.V.

Mercuriusweg 86 2516 AW Den Haag Netherlands

 Phone
 +31 (0) 70 33 11 688

 Mobile
 +31 (0) 61 595 43 48

 e-Mail
 simmonds@mavig.nl

#### France MAVIG France SARL

66, Ave. des Champs Elysées F-75008 Paris France

 Phone
 +33 (0)1 30 59 46 23

 Fax
 +33 (0)1 30 59 46 23

 e-Mail
 info@mavig.fr

#### China MAVIG Healthcare Beijing Co., Ltd.

Room #1010, Floor 9 #609 Wang Jing Yuan Chaoyang District Beijing 100102, P.R.China

 Phone
 +86 - 10 - 64 78 19 21

 Fax
 +86 - 10 - 64 78 19 21

 Mobile
 +86 - 13 70 122 85 86

 e-Mail
 zhang@mavig.com

#### REPRESENTATION

### USA & Canada

Ti-Ba Enterprises, Inc.

25 Hytec Circle Rochester, NY 14606 USA

 Phone
 +1 (585) 247 1212

 Fax
 +1 (585) 247 1395

 e-Mail
 mavigusteam@mavig.com

### Middle East & Northern Africa

Mena Medical Development

Ashrafieh – Adlieh Square – Alfaras St. - Alboustany Building, 5th floor Beirut Lebanon

 Phone
 +961 14 23 499

 Fax
 +961 14 26 499

 e-Mail
 mavig@mena-md.com

#### Russian Federation

AO Sante Medical Systems

Novodmitrovskaya 2, bld.1 127015 Moscow Russia

Phone +7 499 551 55 73/75 e-Mail info@sante.ru

# www.mavig.com